

General Fund Revenue Update 2013 Biennium



April 26, 2012

A report to the Revenue &Transportation Interim Committee





Legislative Fiscal Division





Presentation Outline

- > Current Revenue Trends
- **➤ Discussion of Selected Tax Sources**
- > 2013 Biennium Ending Fund Balance
- > Summary



2







Fiscal 2012 To Date Summary General Fund Revenue Comparison

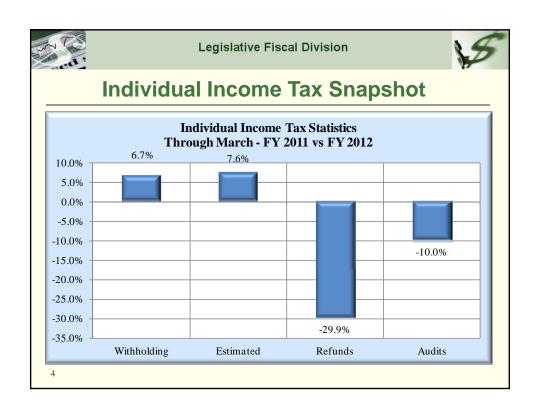
Through March FY 2011 \$ 1,123.7 M
 Through March FY 2012 \$ 1,215.5 M

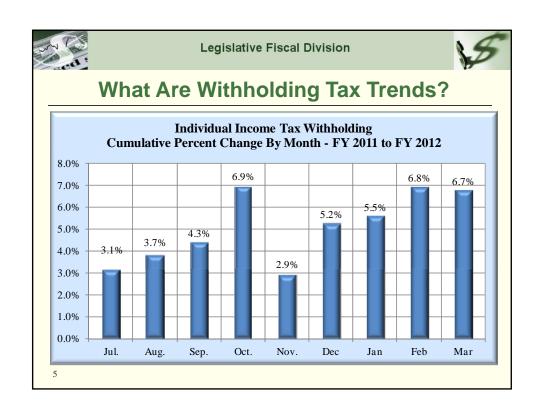
Current Change and Rate (9 months)
 91.8 M
 8.17%
 H12* Growth and Rate (Full Year)
 2.1 M
 0.17%

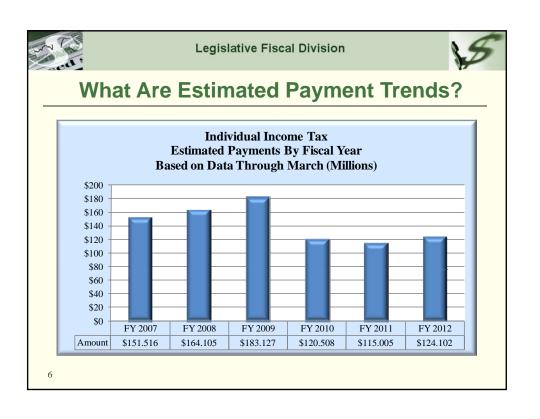
• HJ 2* Growth and Rate (Full Year) \$ 3.1 M 0.17%

* Legislature's Revenue Estimating Resolution











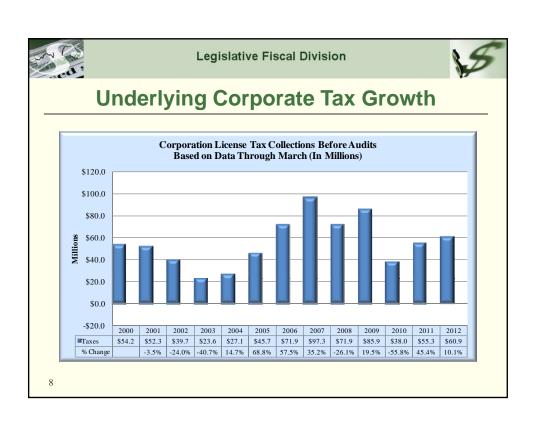


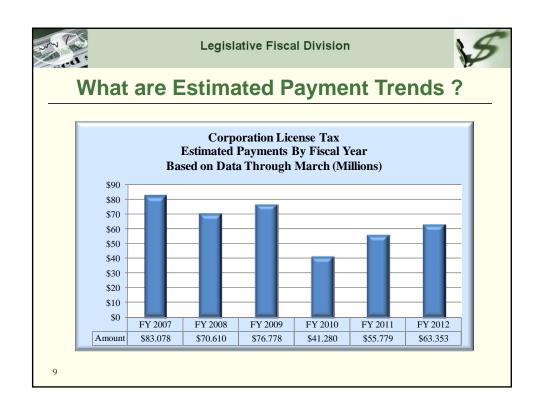


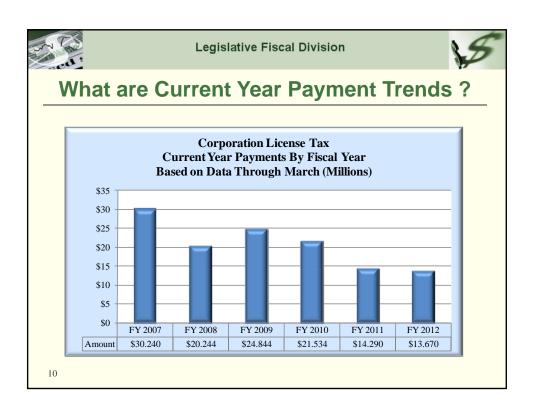
Individual Income Tax

Individual Income Tax Comparison								
	3/31/2011	3/31/2012		Percent				
Revenue Code & Description	Fiscal 2011	Fiscal 2012	Difference	Change				
510101 Withholding Tax	490,718,185.33	523,561,154.48	32,842,969.15	6.69%				
510482 Mineral Royalty WH Tax	7,355,843.04	9,376,420.89	2,020,577.85	27.47%				
510111 Fiduciary Estimated Income Tax	4,688,494.12	4,685,478.48	(3,015.64)	-0.06%				
510102 Estimated Tax	115,004,986.79	124,101,581.78	9,096,594.99	7.91%				
510103 Current Year I/T	19,220,351.69	31,206,461.08	11,986,109.39	62.36%				
510105 Income Tax - Audit Collections	20,716,924.00	18,646,180.00	(2,070,744.00)	-10.00%				
510106 Income Tax Refunds	(44,763,099.10)	(31,369,989.66)	13,393,109.44	-29.92%				
Income Tax Refunds Adjustment	0.00	<u>0.00</u>	0.00	0.00%				
Totals	\$612,941,685.87	\$680,207,287.05	\$67,265,601.18	10.97%				
Percent of Actual/Estimated	75.11%	84.05%						

7

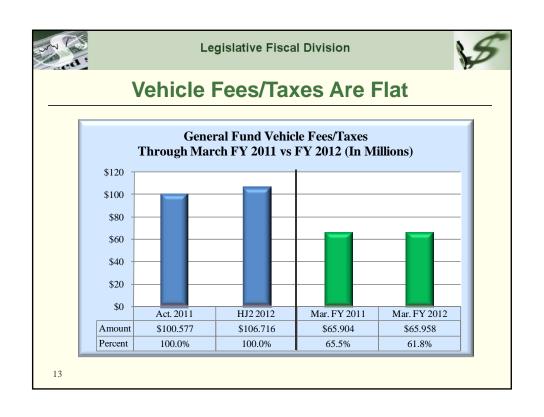


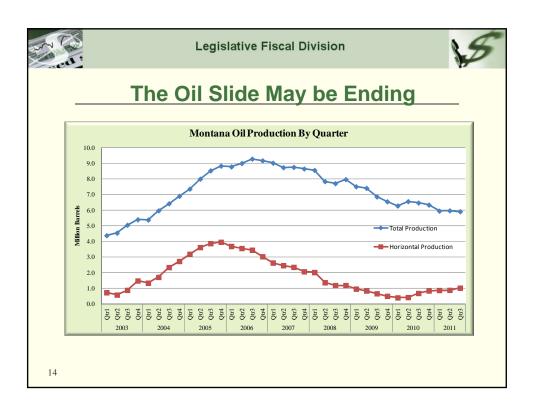


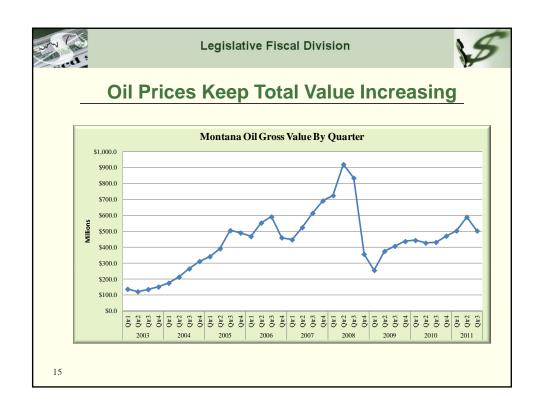


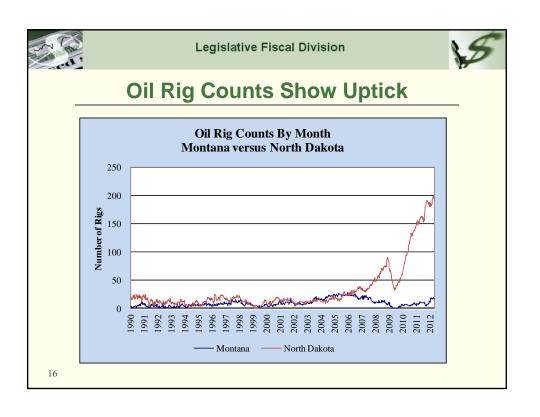


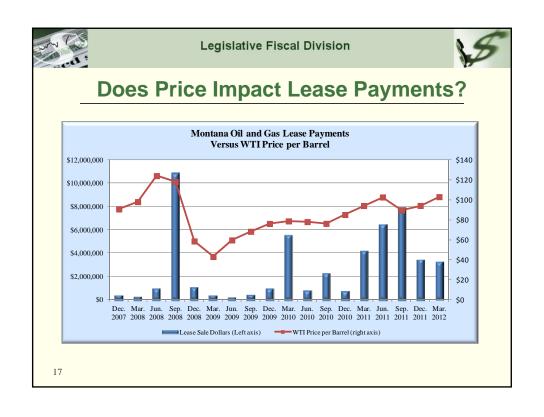


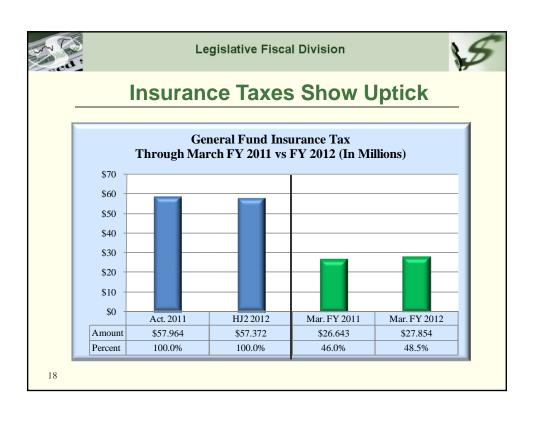


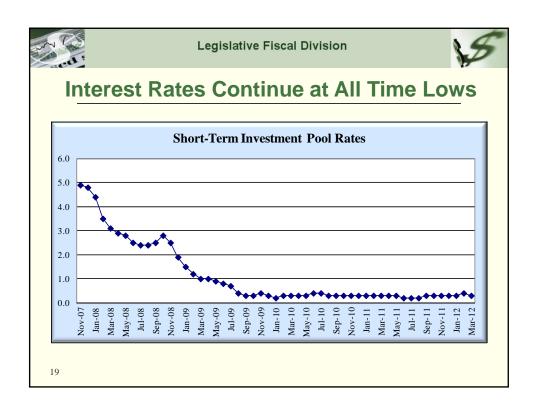


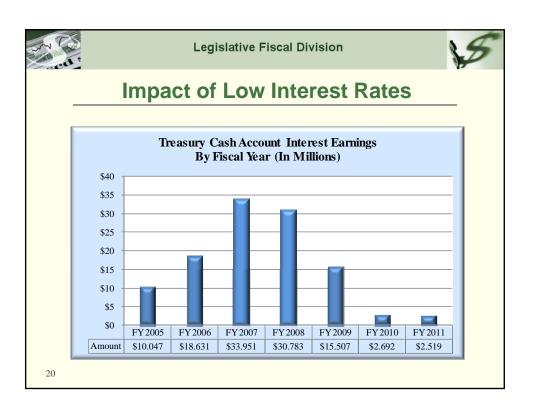


















Changes Discussed in December

	2013 Biennium General Fund Revenue Estimates									
	Anticipated Revenue Adjustments - In Millions									
		FY 2012	% of	Adjustment	Adjustment	Adjustment				
	Tax Source	HJ2 Estimate	Total	FY 2012	FY 2013	2013 Biennium				
1	Individual Income Tax	\$809.322	45.3%	\$56.861	\$60.411	\$117.272				
2	Property Tax	237.188	13.3%	No Chg.	No Chg.	No Chg.				
3	Corporation License Tax	115.086	6.5%	15.079	16.777	31.856				
4	Vehicle Fee/Tax	106.716	6.0%	(7.775)	(7.807)	(15.582)				
5	Oil & Gas Production Tax	102.996	5.8%	5.329	19.917	25.245				
6	Insurance Tax	57.372	3.2%	1.878	1.982	3.860				
	Remaining	356.942	20.0%	(9.495)	(15.327)	(24.822)				
	Totals	\$1,785.622		\$61.877	\$75.953	\$137.829				
Interest & Income (Oil & Gas Bonus Payments)				\$17.4	\$6.4	\$23.800				

21



Legislative Fiscal Division



How Revenue Adjustments Impact Outlook

Legislative Budget - General Fund Outlook Figures in Millions					
	2011	2013			
	Biennium	Biennium			
Beginning Fund Balance	\$396.334	\$343.762			
Revenue					
HJ2 Revenue Estimate	3,409.703	3,638.761			
Anticipated Adjustments	-	137.829			
Total Funds Available	\$3,806.037	\$4,120.353			
Disbursements					
General Appropriations - HB2	3,273.726	3,249.690			
Statutory Appropriations	340.721	379.702			
Transfers	135.516	30.020			
Other Appropriations	-	4.206			
Supplementals	-	29.614			
Feed Bill	-	12.478			
Reversions	(285.936)	(12.069)			
Total Disbursements	\$3,464.027	\$3,693.641			
Fund Balance Adjustments	1.752	-			
Ending Fund Balance	\$343.762	\$426.712			

22







Summary – Significant Issues

- > Revenue Improvement Stable to Increasing
- Individual Income Tax
 Withholding Growth
 Estimated Payments
- Corporation License Tax
 - Estimated Payments

 Audit Revenues
- > Oil & Gas Revenue
 - **Bakken Formation Influence**
 - **Lease Payments**
 - > Reduced Supplemental Approps.
- General Fund Balance



