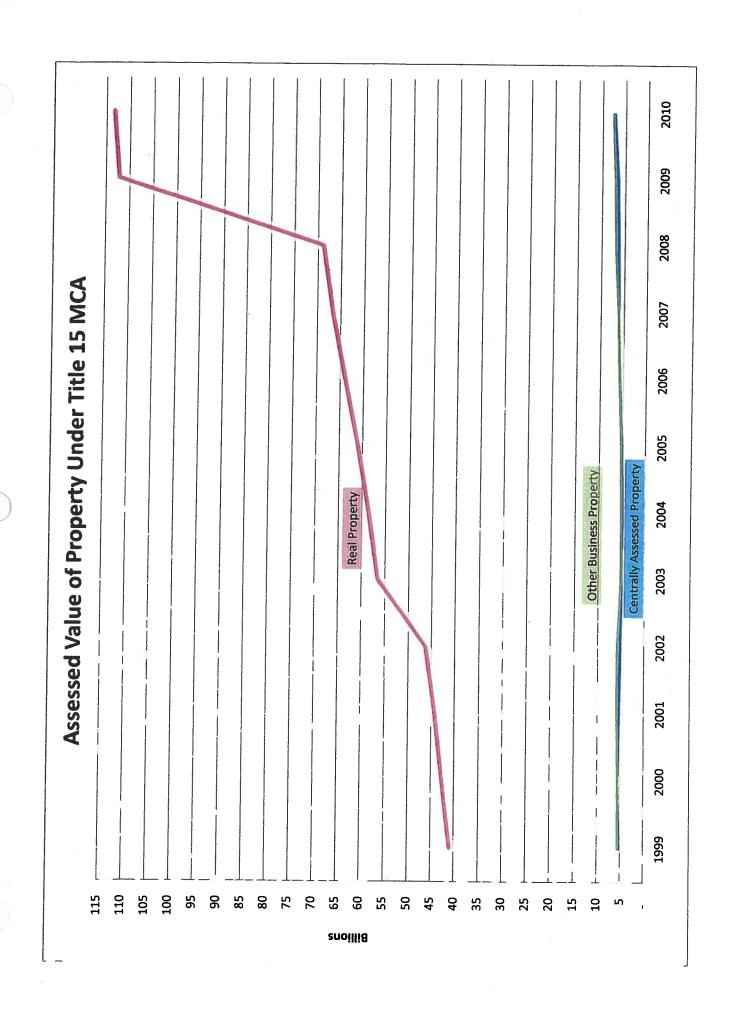
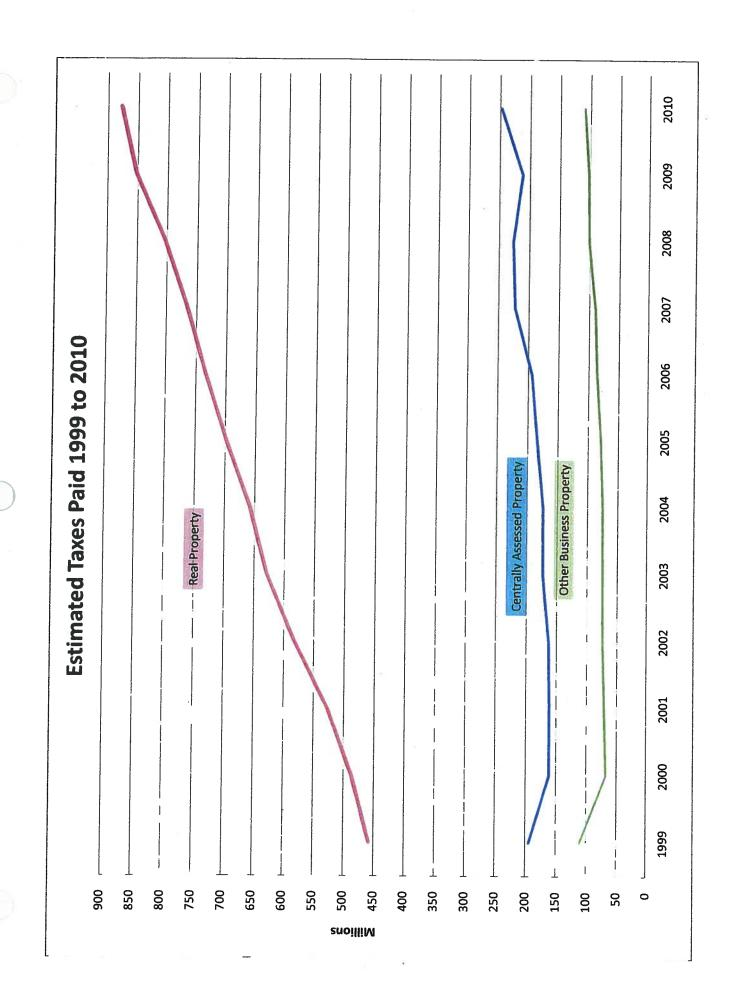
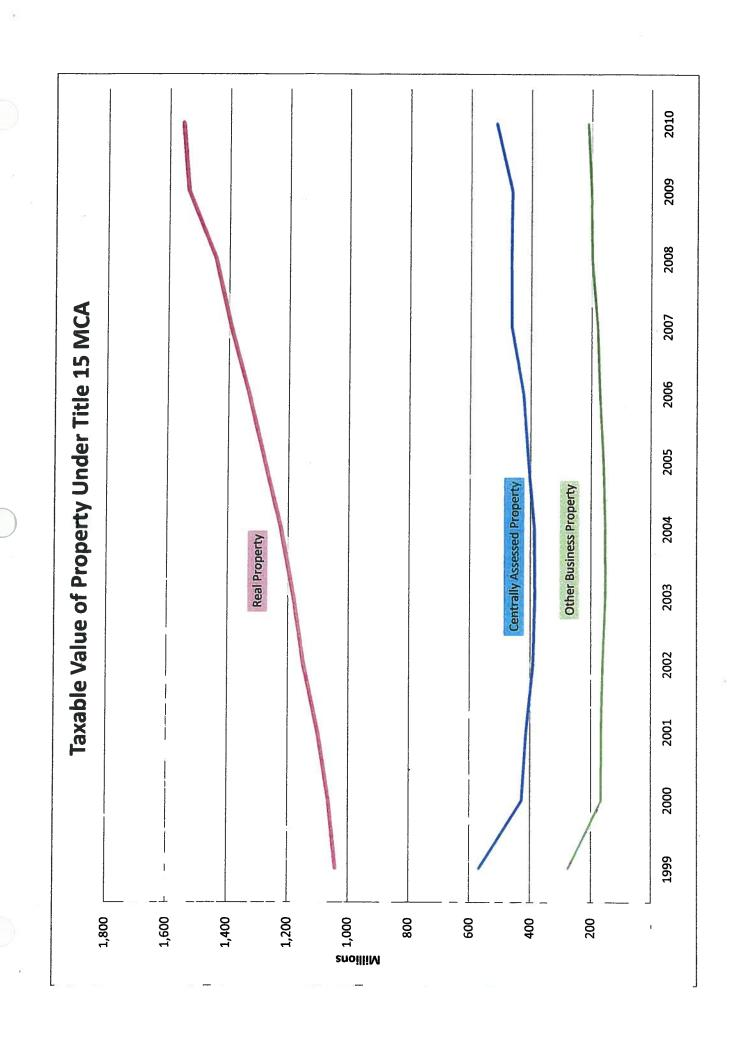


## Revenue and Transportation Interim Committee

## Trends in Property Taxation Related to SJR17 Study







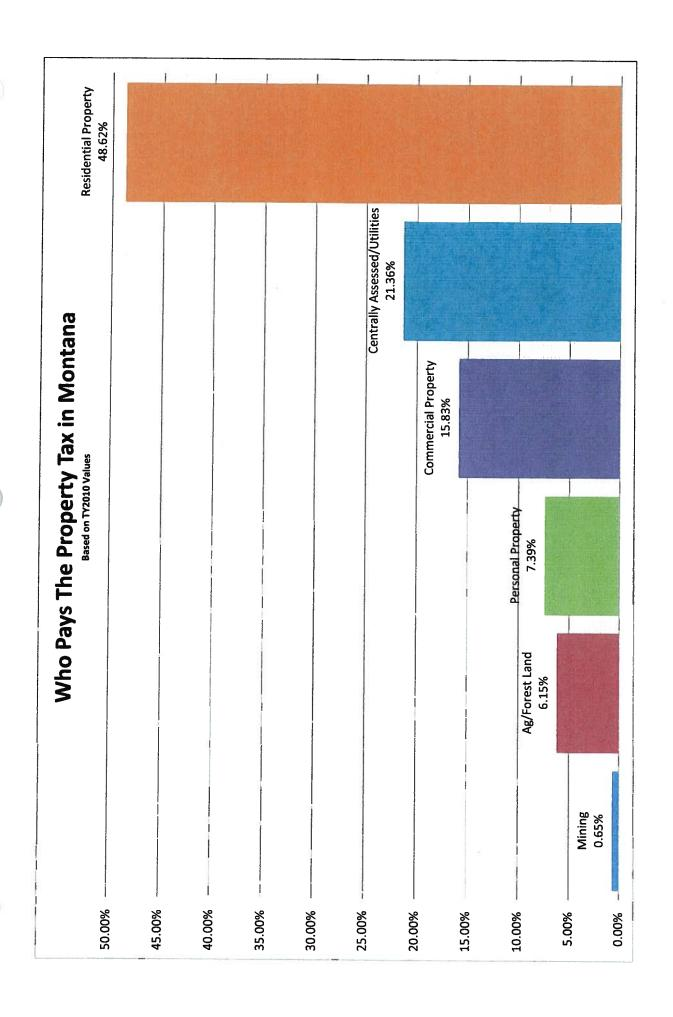


Table 1

## Estimated Change in Property Taxes Owed If the Actual Purchase Price of

	BNSF Was Used to Value the Company	the Compan	<b>Y</b>	
		Actual TY2010 Taxes	Estimated Taxes	Shift in Taxes
Class 1	Net proceeds	1,261,359	1.238.536	(22.823)
Class 2	Gross proceeds	6,771,689	6,649,163	(122,526)
Class 3	Agricultural land	73,158,564	71,834,848	(1,323,716)
Class 4	Residential	603,867,331	592,941,081	(10,926,251)
Class 4	Commercial	196,539,491	192,983,346	(3,556,145)
Class 5	Rural Electric & Telephone Co-op / Pollution Controls	17,702,391	17,382,087	(320,303)
Class 7	Non-centrally assessed utilities	851,666	836,257	(15,410)
Class 8	Business equipment	91,794,255	90,133,349	(1,660,906)
Class 9	Non-Electrical Gen & Pipeline Porperty	141,356,255	138,798,584	(2,557,671)
Class 10	Timber Land	3,201,136	3,143,215	(57,921)
Class 12	Rail Road/Airline Property	25,929,304	47,930,839	22,001,535
Class 13	Telecommunication/Electrical Gen. Property	75,579,074	74,211,562	(1,367,512)
Class 14	Renewable Energy Proerpty	3,888,215	3,817,863	(70,353)
	Total Taxes	1,241,900,729	1,241,900,729	0

Table 2

## Estimated Change in Property Taxes Owed If the Valuation of Centrally Assessed Property was Changed

		Actual TY2010 Taxes	Estimated Taxes	Shift in Taxes
Class 1	Net proceeds	1.261.359	1.398.060	136 701
Class 2	Gross proceeds	6,771,689	7,505,580	733.891
Class 3	Agricultural land	73,158,564	81,087,225	7.928,661
Class 4	Residential	603,867,331	669,312,290	65,444,958
Class 4	Commercial	196,539,491	217,839,730	21,300,239
Class 5	Rural Electric & Telephone Co-op / Pollution Controls	17,702,391	19,620,912	1,918,521
Class 7	Non-centrally assessed utilities	851,666	943,967	92,301
Class 8	Business equipment	91,794,255	101,742,585	9,948,330
Class 9	Non-Electrical Gen & Pipeline Porperty	141,356,255	78,337,967	(63,018,287)
Class 10	Timber Land	3,201,136	3,548,063	346,928
Class 12	Rail Road/Airline Property	25,929,304	14,369,714	(11,559,590)
Class 13	Telecommunication/Electrical Gen. Property	75,579,074	41,885,030	(33,694,043)
Class 14	Renewable Energy Proerpty	3,888,215	4,309,606	421,391
	Total Taxes	1,241,900,729	1,241,900,729	0