







Net GF Revenue Change: \$ 75.9M

Total Above Estimate\$ 90.8 MTotal Below Estimate\$-14.9 M

Total Net Change: \$ 75.9 M



7



Legislative Fiscal Division



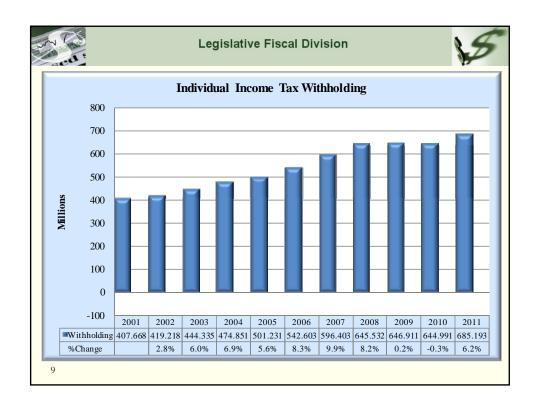


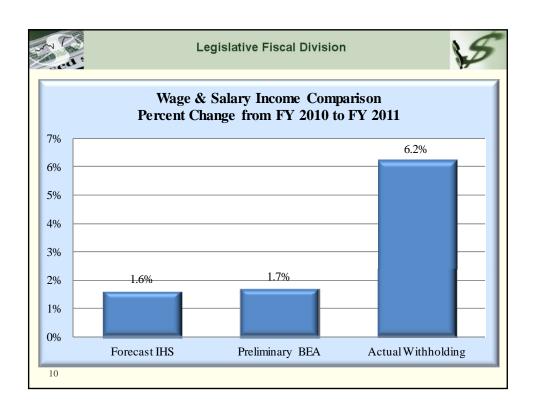
Net GF Revenue Change: \$ 75.9M

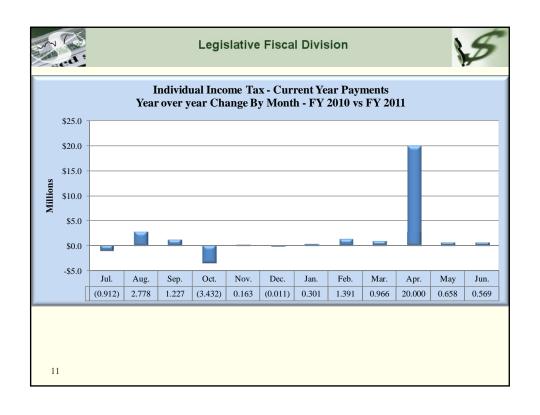
7	Reasons for Changed Revenue Receipts Fiscal 2011 (In Millions)								
	Revenue Source	Amount	% Estimate	Preliminary Explanation					
	Individual Income Tax	\$53.7	7.0%	Higher wage and non-wage incomes					
	Corporation Income Tax	21.7	22.3%	Improved corporate profits; audits					
	All Other	4.6	12.7%	Additional transfers					
	Institution Reimbursements	2.6	14.8%	FMAP Increase					
	Insurance Tax	2.5	2.3%	Higher premium growth					
	Lodging Facilities	1.0	7.8%	Higher utilization					
	Oil & Natural Gas Production Tax	(4.8)	-4.6%	Lower natural gas price & production					
	Vehicle Fee/Tax	(6.4)	-6.0%	Vehicle age distribution					
	Remaining Revenue Sources	1.0		Numerous explanations					
	Total Change	\$75.9							

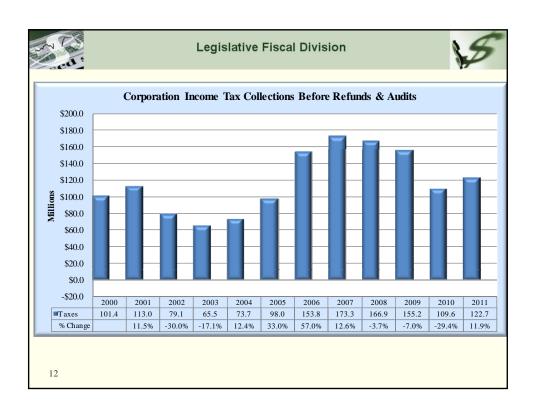
8

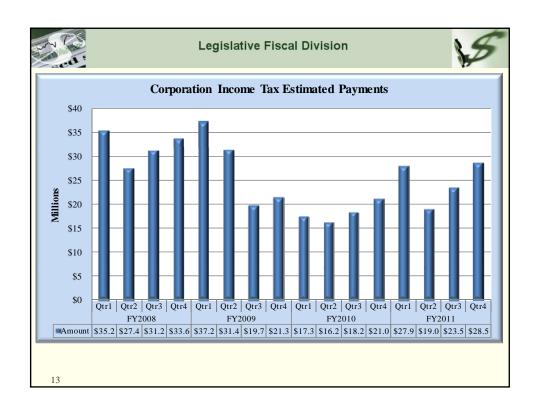


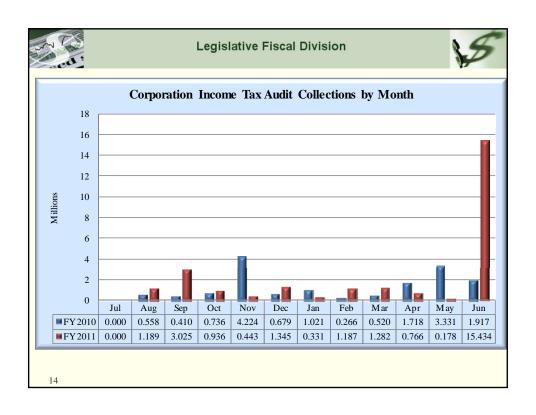
















General Fund Reversions: \$46.4 M



Total Reversions\$ 168.0 MBudgeted Reversions\$ 121.6 MUnanticipated Reversions\$ 46.4 M

(Before Continuing Adjustments)

15







Legislative Fiscal Division





General Fund Reversions: \$46.4 M

	Actual	Estimated		
Description	Reversion	Reversion	Change	Reason for change
Legislative Branch	\$5.406	\$2.589	\$2.817	Operations, feed bill
Governor's Office	3.172	-	3.172	Pay plan contingency
Public Instruction	79.388	75.987	3.401	Interest & income revenue
Department of Corrections	5.061	-	5.061	Community, juvenile, secur
Public Health & Human Services	27.768	10.939	16.829	HB645,HMK
Other Agencies	6.479	3.685	2.794	DEQ,DNRC,Commerce
Statutory	9.835	-	9.835	Emergency,retirement
Transfers	2.504	-	2.504	State Fund
Budget Reductions	28.363	28.363	-	

\$167.976 \$121.563 \$46.413

16 www.leg.mt.gov/css/fisea

Total Reversions







General Fund Reversions after Continuing Authority: \$42.2M



Reversions After Budgeted Amount \$ 46.4 M
Less Unanticipated Cont. Authority \$ -1.7 M
Less Anticipated Continuing Authority \$ -2.5 M
Unanticipated Reversions \$42.2M



7 www.leg.mt.gov/css/fiscal





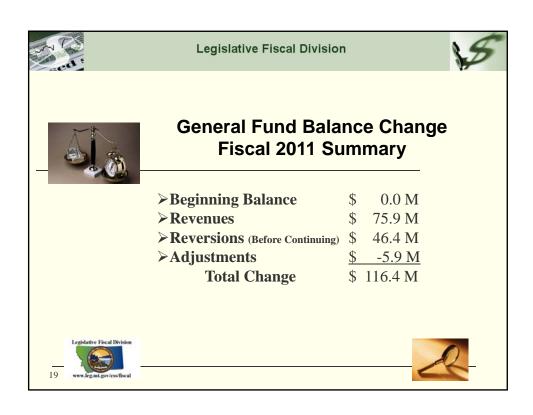


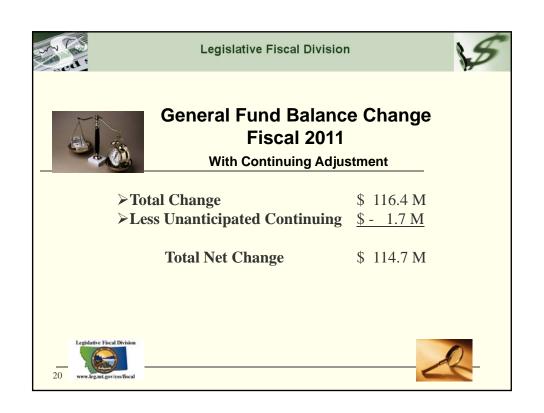
General Fund Balance Adjustments: \$5.9 M

Prior Year Revenue \$ - 1.8 M Prior Year Expenditures \$ 2.1 M Other Adjustments \$ - 6.2 M Total Adjustments \$ - 5.9 M















2013 General Fund Biennium Outlook

Legislative Budgeted Ending Balance \$150.4 M

Additional Revenue (FY2011) 75.9M Less Spending (FY2011) 46.4M Adjustments (FY2011) - 5.9M Unanticipated Continuing - 1.7M

Revised 2013 Ending Balance \$265.1M*

*No Adjustment to 2013 biennium revenue estimate



21

Questions?



22