


### **BEAVERHEAD COUNTY PROFILE**

#### 2007 Census Based Federal Funding

Total Federal Funding	\$92,224,059	Census Based Per Capita	\$1,496
Census Based Funding	\$13,171,644	Per Capita Rank	34
Percent Census Based Funding	14.3%	Response Rate	62%
% Census Based Funding Rank	37	Response Rate Rank	34

CFDA Number	Program Name	FY 07 Obligation
Dillon		
84.063	Federal Pell Grant Program	\$1,180,567
84.358	Rural Education	\$14,466
Lima		
84.358	Rural Education	\$11,264
Balance of County		
93.778	Medical Assistance Program (Medicaid)	\$5,541,288
20. 205	Highway Planning and Construction	\$3,934,363
10.551	Supplemental Nutrition Assistance Program	\$654,643
93.558	Temporary Assistance for Needy Families	\$443,886
10.771	Rural Cooperative Development Grants	\$300,000








### **BIG HORN COUNTY PROFILE**

#### 2007 Census Based Federal Funding

Total Federal Funding	\$170,563,188	Census Based Per Capita	\$3,011
Census Based Funding	\$38,432,273	Per Capita Rank	13
Percent Census Based Funding	22.5%	Response Rate	63%
% Census Based Funding Rank	14	Response Rate Rank	31

CFDA Number	Program Name	FY 07 Obligation
Hardin		
84.364	Literacy Through School Libraries	\$175,398
Tribal		
14.867	Indian Housing Block Grants	\$3,229,736
14.867	Indian Housing Block Grants	\$2,260,039
17.265	Native American Employment and Training	\$249,142
93.047	Special Programs for Aging Grants to Indian Tribes	\$135,500
66.419	Water Pollution Control Tribal Program Support	\$60,000
<b>Balance of Count</b>	y .	
20.205	Highway Planning and Construction	\$15,608,953
93.778	Medical Assistance Program	\$7,630,263
10.551	Supplemental Nutrition Assistance Program	\$2,718,121
93.6	Head Start	\$1,007,894
84.01	Title I Grantsto Local Educational Agencies	\$891,333







### **BLAINE COUNTY PROFILE**

### 2007 Census Based Federal Funding

Total Federal Funding	\$108,901,983	Census Based Per Capita \$2,0		\$2,030
Census Based Funding	\$13,246,181		Per Capita Rank	23
Percent Census Based Funding	12.2%		Response Rate	67%
% Census Based Funding Rank	41		Response Rate Rank	20

CFDA Number	Program Name	FY 07 Obligation
Chinook		
84.358	Rural Education	\$58,492
Harlem		
93.6	Head Start	\$1,252,510
93.596	Child Care and Development Fund	\$288,755
84.063	Federal Pell Grant Program	\$240,023
93.575	Child Care and Development Block Grant	\$175,292
93.047	Special Programs for Aging Grants to Indian Tribes	\$105,770
Tribal		
14.867	Indian Housing Block Grants	\$1,851,202
14.867	Indian Housing Block Grants	\$612,649
84.358	Rural Education	\$31,622
93.671	Family Violence Prevention Services to Indian Tribes	\$20,750
Balance of County	/	
93.778	Medical Assistance Program	\$4,220,703
10.551	Supplemental Nutrition Assistance Program	\$1,049,841
20.205	Highway Planning and Construction	\$850,561
84.027	Special Education Grants to States	\$536,919
84.01	Title I Grants to Local Educational Agencies	\$369,336








### **BROADWATER COUNTY PROFILE**

#### 2007 Census Based Federal Funding

Total Federal Funding	\$56,169,659	Census Based Per Capita \$3,	
Census Based Funding	\$17,638,334	Per Capita Rank	10
Percent Census Based Funding	31.4%	Response Rate	69%
% Census Based Funding Rank	6	Response Rate Rank	13

CFDA Number	Program Name	FY 07 Obligation
Balance of County		
20.205	Highway Planning and Construction	\$14,103,065
93.778	Medical Assistance Program	\$2,640,572
10.551	Supplemental Nutrition Assistance Program	\$288,624
93.558	Temporary Assistance for Needy Families	\$211,521
93.568	Low-Income Home Energy Assistance	\$102,617








# **CARBON COUNTY PROFILE**

### 2007 Census Based Federal Funding

Total Federal Funding	\$101,745,785	Census Based Per Capita	\$3,208
Census Based Funding	\$31,148,988	Per Capita Rank	12
Percent Census Based Funding	30.6%	Response Rate	58%
% Census Based Funding Rank	7	Response Rate Rank	41

CFDA Number	Program Name	FY 07 Obligation
Bearcreek		
97.044	Assistance to Firefighters Grant	\$14,175
Bridger		
84.358	Rural Education	\$3,787
Fromberg		
97.044	Assistance to Firefighters Grant	\$43,906
84.358	Rural Education	\$22,625
Joliet		
15.228	Wild land Urban Interface Fire Assistance	\$135,500
84.358	Rural Education	\$40,716
97.044	Assistance to Firefighters Grant	\$38,000
Red Lodge		
10.76	Water & Waste Systems	\$4,304,715
84.358	Rural Education	\$33,564
97.044	Assistance to Firefighters Grant	\$64,030
Balance of County		
20.205	Highway Planning and Construction	\$18,574,888
93.778	Medical Assistance Program	\$5,752,056
10.551	Supplemental Nutrition Assistance Program	\$562,925
93.558	Temporary Assistance for Needy Families	\$460,772
97.044	Assistance to Firefighters Grant	\$213,750







# **CARTER COUNTY PROFILE**


### 2007 Census Based Federal Funding

Total Federal Funding	\$29,178,586	Census Based Per Capita	\$6,305
Census Based Funding	\$7,956,683	Per Capita Rank	4
Percent Census Based Funding	27.3%	Response Rate	N/A
% Census Based Funding Rank	11	Response Rate Rank	N/A

N/A: Sample size to small for disclosure

CFDA Number	Program Name	FY 07 Obligation
Ekalaka		
14.225	Community Development Block Grants	\$198,000
84.358	Rural Education	\$23,760
15.228	Wild land Urban Interface Fire Assistance	\$10,000
Balance of County		
20.205	Highway Planning and Construction	\$6,641,292
93.778	Medical Assistance Program	\$818,972
10.551	Supplemental Nutrition Assistance	\$66,562
93.558	Temporary Assistance for Needy Families	\$65,601
10.555	National School Lunch Program	\$28,158








# **CASCADE COUNTY PROFILE**

#### 2007 Census Based Federal Funding

Total Federal Funding	\$1,057,154,390	Census Based Per Capita	\$1,130
Census Based Funding	\$92,408,285	Per Capita Rank	48
Percent Census Based Funding	8.7%	Response Rate	72%
% Census Based Funding Rank	47	Response Rate Rank	4

CFDA Number	Program Name	FY 07 Obligation
Belt		
97.044	Assistance to Firefighters Grant	\$46,377
84.358	Rural Education	\$29,577
Cascade		
97.044	Assistance to Firefighters Grant	\$50,265
84.358	Rural Education	\$27,798
Great Falls		
93.6	Head Start	\$2,368,948
84.063	Federal Pell Grant Program	\$2,147,018
14.872	Public Housing Capital Fund	\$1,004,850
14.218	Community Development Block Grants/	\$983,697
20.507	Federal Transit Formula Grants	\$450,000
<b>Balance of County</b>		
93.778	Medical Assistance Program	\$48,389,631
20.205	Highway Planning and Construction	\$14,562,067
10.551	Supplemental Nutrition Assistance	\$6,712,560
93.558	Temporary Assistance for Needy Families	\$3,876,281
84.027	Special Education Grants to States	\$2,508,630







### **CHOUTEAU COUNTY PROFILE**

### 2007 Census Based Federal Funding

Total Federal Funding	\$129,181,481	Census Based Per Capita	\$991
Census Based Funding	\$5,199,523	Per Capita Rank	54
Percent Census Based Funding	4.0%	Response Rate	65%
% Census Based Funding Rank	54	Response Rate Rank	23

CFDA Number	Program Name	FY 07 Obligation
Big Sandy		
97.044	Assistance to Firefighters Grant	\$41,580
84.358	Rural Education	\$41,350
Fort Benton		
15.228	Wild land Urban Interface Fire Assistance	\$50,000
84.358	Rural Education	\$23,692
97.044	Assistance to Firefighters Grant	\$5,966
Geraldine		
84.358	Rural Education	\$29,476
Balance of County		
93.778	Medical Assistance Program	\$3,595,032
93.558	Temporary Assistance for Needy Families	\$287,980
20.205	Highway Planning and Construction	\$194,914
10.551	Supplemental Nutrition Assistance	\$180,833
84.01	Title I Grants to Local Education	\$154,306








### **CUSTER COUNTY PROFILE**

### 2007 Census Based Federal Funding

Total Federal Funding	\$154,398,718	Census Based Per Capita	\$2,344
Census Based Funding	\$26,173,689	Per Capita Rank	19
Percent Census Based Funding	17.0%	Response Rate	70%
% Census Based Funding Rank	26	Response Rate Rank	10

CFDA Number	Program Name	FY 07 Obligation
Ismay		
84.358	Rural Education	\$32,715
Miles City		
84.063	Federal Pell Grant Program	\$370,763
84.358	Rural Education	\$59,357
97.044	Assistance to Firefighters Grant	\$46,788
15.228	Wild land Urban Interface Fire Assistance	\$20,000
Balance of County		
20.205	Highway Planning and Construction	\$14,482,719
93.778	Medical Assistance Program	\$7,043,134
10.551	Supplemental Nutrition Assistance	\$1,184,363
84.027	Special Education Grants to States	\$877,401
93.558	Temporary Assistance for Needy Families	\$564,193








# **DANIELS COUNTY PROFILE**

### 2007 Census Based Federal Funding

Total Federal Funding	\$60,322,970	Census Based Per Capita	\$2,315
Census Based Funding	\$3,808,136	Per Capita Rank	20
Percent Census Based Funding	6.3%	Response Rate	62%
% Census Based Funding Rank	50	Response Rate Rank	35

CFDA Number	Program Name	FY 07 Obligation
Scobey		
97.044	Assistance to Firefighters Grant	\$133,802
84.358	Rural Education	\$12,223
Balance of County		
20.205	Highway Planning and Construction	\$2,075,274
93.778	Medical Assistance Program	\$1,214,602
93.558	Temporary Assistance for Needy Families	\$97,295
10.551	Supplemental Nutrition Assistance	\$68,074
10.555	National School Lunch Program	\$38,961








### **DAWSON COUNTY PROFILE**

Total Federal Funding	\$98,981,247	Census Based Per Capita	\$1,919
Census Based Funding	\$16,418,768	Per Capita Rank	26
Percent Census Based Funding	16.6%	Response Rate	69%
% Census Based Funding Rank	30	Response Rate Rank	14

CFDA Number	Program Name	FY 07 Obligation
Glendive		
93.6	Head Start	\$989,308
84.063	Federal Pell Grant Program	\$214,477
97.044	Assistance to Firefighters Grant	\$73,382
84.358	Rural Education	\$12,211
Richey		
10.427	Rural Rental Assistance Payments	\$61,352
84.358	Rural Education	\$29,789
<b>Balance of County</b>		
20.205	Highway Planning and Construction	\$6,845,507
93.778	Medical Assistance Program	\$5,455,176
84.027	Special Education Grants to States	\$821,205
10.551	Supplemental Nutrition Assistance	\$599,544
93.558	Temporary Assistance for Needy Families	\$436,990








### **DEER LODGE COUNTY PROFILE**

Total Federal Funding	\$86,300,428	Census Based Per Capita	\$2,421
Census Based Funding	\$21,393,842	Per Capita Rank	18
Percent Census Based Funding	24.8%	Response Rate	64%
% Census Based Funding Rank	12	Response Rate Rank	27

CFDA Number	Program Name	FY 07 Obligation
Anaconda		
20.5	Federal Transit Capital Investment Grants	\$1,901,339
93.6	Head Start	\$1,303,985
14.872	Public Housing Capital Fund	\$248,947
97.044	Assistance to Firefighters Grant	\$161,500
<b>Balance of County</b>		
20.205	Highway Planning and Construction	\$8,194,428
93.778	Medical Assistance Program	\$5,670,758
10.551	Supplemental Nutrition Assistance	\$1,301,507
84.027	Special Education Grants to States	\$723,715
93.558	Temporary Assistance for Needy Families	\$454,259








# **FALLON COUNTY PROFILE**

Total Federal Funding	\$25,930,707	Census Based Per Capita	\$1,083
Census Based Funding	\$2,913,593	Per Capita Rank	50
Percent Census Based Funding	11.2%	Response Rate	66%
% Census Based Funding Rank	43	Response Rate Rank	21

CFDA Number	Program Name	FY 07 Obligation
Baker		
97.044	Assistance to Firefighters Grant	\$53,200
84.358	Rural Education	\$16,138
Plevna		
97.044	Assistance to Firefighters Grant	\$328,320
84.358	Rural Education	\$14,772
Balance of County		
93.778	Medical Assistance Program	\$1,708,394
84.027	Special Education Grants to States	\$202,936
93.558	Temporary Assistance for Needy Families	\$136,848
10.551	Supplemental Nutrition Assistance	\$127,571
20.205	Highway Planning and Construction	\$95,651








# FERGUS COUNTY PROFILE

### 2007 Census Based Federal Funding

Total Federal Funding	\$148,172,117	Census Based Per Capita	\$2,133
Census Based Funding	\$23,811,651	Per Capita Rank	21
Percent Census Based Funding	16.1%	Response Rate	71%
% Census Based Funding Rank	32	Response Rate Rank	6

CFDA Number	Program Name	FY 07 Obligation
Denton		
97.044	Assistance to Firefighters Grant	\$179,027
84.358	Rural Education	\$30,188
Cross Denge		
Grass Range	Purel Education	¢40.007
84.358	Rural Education	\$48,907
Lewistown		
93.6	Head Start	\$1,235,212
84.358	Rural Education	\$57,339
15.228	Wild land Urban Interface Fire Assistance	\$20,000
Moore		
84.358	Rural Education	\$31,704
Winifred		
97.044	Assistance to Firefighters Grant	\$61,660
84.358	Rural Education	\$12,415
Balance of County		
20.205	Highway Planning and Construction	\$11,640,064
93.778	Medical Assistance Program	\$7,161,764
84.027	Special Education Grants to States	\$963,746
93.558	Temporary Assistance for Needy Families	\$573,699
10.551	Supplemental Nutrition Assistance	\$490,776








### **FLATHEAD COUNTY PROFILE**

#### 2007 Census Based Federal Funding

Total Federal Funding	\$680,454,025	Census Based Per Capita	\$1,404
Census Based Funding	\$121,852,621	Per Capita Rank	36
Percent Census Based Funding	17.9%	Response Rate	65%
% Census Based Funding Rank	22	Response Rate Rank	24

CFDA Number	Program Name	FY 07 Obligation
Columbia Falls		
97.044	Assistance to Firefighters Grant	\$57,485
84.358	Rural Education	\$11,083
Kalispell		
93.6	Head Start	\$2,284,548
10.427	Rural Rental Assistance Payments	\$1,252,635
84.063	Federal Pell Grant Program	\$777,798
14.231	Emergency Shelter Grants Program	\$134,538
10.76	Water and Waste Systems	\$100,000
Whitefish		
14.872	Public Housing Capital Fund	\$64,686
84.358	Rural Education	\$13,041
Balance of County		
20.205	Highway Planning and Construction	\$54,998,562
93.778	Medical Assistance Program	\$44,845,179
10.551	Supplemental Nutrition Assistance	\$5,336,220
93.558	Temporary Assistance for Needy Families \$3,5	
84.027	Special Education Grants to States	\$1,829,628








# **GALLATIN COUNTY PROFILE**

### 2007 Census Based Federal Funding

Total Federal Funding	\$523,636,262	Census Based Per Capita	\$1,224
Census Based Funding	\$106,769,437	Per Capita Rank	43
Percent Census Based Funding	20.4%	Response Rate	69%
% Census Based Funding Rank	17	Response Rate Rank	15

CFDA Number	Program Name	FY 07 Obligation
Belgrade		
97.044	Assistance to Firefighters Grant	\$360,747
84.358	Rural Education	\$37,433
Bozeman		
84.063	Federal Pell Grant Program	\$7,391,589
10.203	Payments to Ag Experiment Stations	\$5,400,156
10.5	Cooperative Extension Service	\$5,398,345
93.6	Head Start	\$1,167,630
84.358	Rural Education	\$83,150
Manhattan		
97.044	Assistance to Firefighters Grant	\$51,681
84.358	Rural Education	\$42,861
Three Forks		
84.358	Rural Education	\$46,011
97.044	Assistance to Firefighters Grant	\$7,826
West Yellowstone		
84.358	Rural Education	\$18,850
Balance of County		
93.778	Medical Assistance Program	\$40,846,683
20.205	Highway Planning and Construction	\$34,920,127
93.558	Temporary Assistance for Needy Families	\$3,272,050
10.551	Supplemental Nutrition Assistance	\$2,196,147
84.027	Special Education Grants to States	\$1,184,447







# **GARFIELD COUNTY PROFILE**


#### 2007 Census Based Federal Funding

Total Federal Funding	\$29,624,332	Census Based Per Capita	\$1,187
Census Based Funding	\$1,430,558	Per Capita Rank	44
Percent Census Based Funding	4.8%	Response Rate	N/A
% Census Based Funding Rank	52	Response Rate Rank	N/A

N/A Sample size to small for disclosure

CFDA Number	Program Name	FY 07 Obligation
Jordan		
84.358	Rural Education	\$83,391
	National Fire Plan – Wild land Urban	
15.228	Interface Community Fire Assistance	\$50,000
10.427	Rural Rental Assistance Payments	\$30,676
<b>Balance of County</b>		
93.778	Medical Assistance Program	\$770,191
20.205	Highway Planning and Construction	\$230,891
84.358	Rural Education	\$76,728
93.558	Temporary Assistance for Needy Families	\$61,694
10.551	Supplemental Nutrition Assistance	\$33,666








# **GLACIER COUNTY PROFILE**

#### 2007 Census Based Federal Funding

Total Federal Funding	\$178,312,307	Census Based Per Capita	\$2,816
Census Based Funding	\$37,553,230	Per Capita Rank	15
Percent Census Based Funding	21.1%	Response Rate	66%
% Census Based Funding Rank	16	Response Rate Rank	22

CFDA Number	Program Name	FY 07 Obligation
Browning		
93.6	Head Start	\$2,026,509
84.063	Federal Pell Grant Program	\$997,955
93.596	Child Care and Development Fund	\$263,407
93.575	Child Care and Development Block Grant	\$161,659
66.46	Non Point Source Implementation Grants	\$150,000
Cut Bank		
84.358	Rural Education	\$19,547
Tribal		
14.867	Indian Housing Block Grants	\$6,487,883
17.265	Native American Employment & Training	\$399,265
93.047	Special Programs for the Aging Title VI,	\$135,500
93.671	Family Violence Prevention and Services	\$118,467
Balance of County		
20.205	Highway Planning and Construction	\$11,113,166
93.778	Medical Assistance Program	\$7,977,119
10.551	Supplemental Nutrition Assistance	\$3,519,053
84.027	Special Education Grants to States	\$975,252
84.01	Title I Grants to Local Education	\$914,351








### **GOLDEN VALLEY COUNTY PROFILE**

Total Federal Funding	\$22,123,396	Census Based Per Capita	\$6,763
Census Based Funding	\$7,560,805	Per Capita Rank	3
Percent Census Based Funding	34.2%	Response Rate	62%
% Census Based Funding Rank	5	Response Rate Rank	36

CFDA Number	Program Name	FY 07 Obligation
Lavina		
84.358	Rural Education	\$12,713
Ryegate		
84.358	Rural Education	\$12,638
Balance of County	/	
20.205	Highway Planning and Construction	\$6,670,239
93.778	Medical Assistance Program	\$627,477
10.551	Supplemental Nutrition Assistance	\$72,975
93.558	Temporary Assistance for Needy Families	\$50,260
10.555	National School Lunch Program	\$34,976








# **GRANITE COUNTY PROFILE**

Total Federal Funding	\$22,351,822	Census Based Per Capita	\$1,556
Census Based Funding	\$4,419,524	Per Capita Rank	32
Percent Census Based Funding	19.8%	Response Rate	42%
% Census Based Funding Rank	18	Response Rate Rank	51

CFDA Number	Program Name	FY 07 Obligation
Drummond		
84.358	Rural Education	\$29,678
<b>Balance of County</b>		
20.205	Highway Planning and Construction	\$2,066,426
93.778	Medical Assistance Program	\$1,704,181
	Supplemental Nutrition Assistance	
10.551	Program	\$208,827
93.558	Temporary Assistance for Needy Families	\$136,512
	Title I Grants to Local Educational	
84.01	Agencies	\$63,237








# HILL COUNTY PROFILE

#### 2007 Census Based Federal Funding

Total Federal Funding	\$274,418,283	Census Based Per Capita	\$4,784
Census Based Funding	\$79,109,410	Per Capita Rank	7
Percent Census Based Funding	28.8%	Response Rate	68%
% Census Based Funding Rank	9	Response Rate Rank	17

CFDA Number	Program Name	FY 07 Obligation
Havre		
93.6	Head Start	\$1,553,982
84.063	Federal Pell Grant Program	\$1,435,344
14.225	Community Development Block Grants/	\$99,000
84.358	Rural Education	\$33,743
Tribal		
14.867	Indian Housing Block Grants	\$1,865,862
14.867	Indian Housing Block Grants	\$615,226
17.265	Native American Employment & Training	\$171,570
93.047	Special Programs for the Aging Title VI	\$93,860
Balance of County		
20.205	Highway Planning and Construction	\$54,067,752
93.778	Medical Assistance Program	\$10,040,198
10.551	Supplemental Nutrition Assistance	\$2,178,910
93.6	Head Start	\$1,610,967
93.558	Temporary Assistance for Needy Families	\$804,273








### **JEFFERSON COUNTY PROFILE**

Total Federal Funding	\$80,815,716	Census Based Per Capita	\$2,100
Census Based Funding	\$23,289,474	Per Capita Rank	22
Percent Census Based Funding	28.8%	Response Rate	68%
% Census Based Funding Rank	10	Response Rate Rank	18

CFDA Number	Program Name	FY 07 Obligation
Boulder		
97.044	Assistance to Firefighters Grant	\$65,686
84.358	Rural Education	\$27,252
Whitehall		
97.044	Assistance to Firefighters Grant	\$70,667
84.358	Rural Education	\$25,815
Balance of County		
20.205	Highway Planning and Construction	\$14,578,126
93.778	Medical Assistance Program	\$6,051,340
84.027	Special Education Grants to States	\$572,533
93.558	Temporary Assistance for Needy Families	\$484,746
10.551	Supplemental Nutrition Assistance	\$472,584








### JUDITH BASIN COUNTY PROFILE

Total Federal Funding	\$34,433,853	Census Based Per Capita	\$950
Census Based Funding	\$1,937,361	Per Capita Rank	55
Percent Census Based Funding	5.6%	Response Rate	58%
% Census Based Funding Rank	51	Response Rate Rank	42

CFDA Number	Program Name	FY 07 Obligation
Hobson		
84.358	Rural Education	\$12,912
Stanford		
84.358	Rural Education	\$9,737
Balance of County	/	
93.778	Medical Assistance Program	\$1,402,486
93.558	Temporary Assistance for Needy Families	\$112,346
20.205	Highway Planning and Construction	\$71,928
10.551	Supplemental Nutrition Assistance	\$62,993
10.555	National School Lunch Program	\$62,764








# LAKE COUNTY PROFILE

### 2007 Census Based Federal Funding

Total Federal Funding	\$259,798,970	Census Based Per Capita	\$1,980
Census Based Funding	\$56,220,396	Per Capita Rank	24
Percent Census Based Funding	21.6%	Response Rate	42%
% Census Based Funding Rank	15	Response Rate Rank	52

CFDA Number	Program Name	FY 07 Obligation
Polson		
10.427	Rural Rental Assistance Payments	\$145,711
	Edward Byrne Memorial Justice	
16.738	Assistance Grant Program	\$19,506
84.358	Rural Education	\$11,616
St. Ignatius		
10.76	Water and Waste Systems	\$537,595
10.76	Water and Waste Systems	\$48,000
Tribal		
14.867	Indian Housing Block Grants	\$4,197,051
93.047	Special Programs for the Aging Title VI	\$135,500
93.671	Family Violence Prevention and Services	\$100,159
Balance of County		
20.205	Highway Planning and Construction	\$16,540,448
93.778	Medical Assistance Program	\$15,962,070
10.766	Community Facilities Loans and Grants	\$5,000,000
10.551	Supplemental Nutrition Assistance	\$2,943,371
84.063	Federal Pell Grant Program	\$1,362,905








### **LEWIS AND CLARK COUNTY PROFILE**

### 2007 Census Based Federal Funding

Total Federal Funding	\$1,039,483,519	Census Based Per Capita	\$5,112
Census Based Funding	\$306,344,828	Per Capita Rank	6
Percent Census Based Funding	29.5%	Response Rate	70%
% Census Based Funding Rank	8	Response Rate Rank	11

CFDA Number	Program Name	FY 07 Obligation
East Helena		
97.044	Assistance to Firefighters Grant	\$19,000
Helena		
84.367	Improving Teacher Quality State Grants	\$13,751,559
20.509	Formula Grants	\$12,523,296
93.658	Foster Care Title IV-E	\$12,004,724
17.225	Unemployment Insurance	\$9,089,245
93.596	Child Care and Development Fund	\$7,681,262
<b>Balance of County</b>		
20.205	Highway Planning and Construction	\$115,750,427
93.778	Medical Assistance Program	\$33,551,237
10.551	Supplemental Nutrition Assistance	\$17,535,497
84.027	Special Education Grants to States	\$2,916,164
93.558	Temporary Assistance for Needy Families	\$2,687,642








# **LIBERTY COUNTY PROFILE**

### 2007 Census Based Federal Funding

Total Federal Funding	\$58,223,965	Census Based Per Capita	<b>\$928</b>
Census Based Funding	\$1,667,046	Per Capita Rank	56
Percent Census Based Funding	2.9%	Response Rate	64%
% Census Based Funding Rank	56	Response Rate Rank	28

CFDA Number Program Name		FY 07 Obligation
Balance of County		
93.778	Medical Assistance Program	\$1,299,513
93.558	Temporary Assistance for Needy Families	\$104,098
10.555	National School Lunch Program	\$45,317
84.01	Title I Grants to Local Education	\$42,777
10.551	Supplemental Nutrition Assistance	\$42,214








# LINCOLN COUNTY PROFILE

### 2007 Census Based Federal Funding

Total Federal Funding	\$202,373,004	Census Based Per Capita	\$1,788
Census Based Funding	\$33,707,913	Per Capita Rank	29
Percent Census Based Funding	16.7%	Response Rate	63%
% Census Based Funding Rank	29	Response Rate Rank	32

CFDA Number	Program Name	FY 07 Obligation
Eureka		
84.358	Rural Education	\$21,511
Libby		
93.6	Head Start	\$1,153,651
10.427	Rural Rental Assistance Payments	\$184,056
97.044	Assistance to Firefighters Grant	\$45,200
Rexford		
97.044	Assistance to Firefighters Grant	\$16,814
Troy		
84.358	Rural Education	\$56,615
97.044	Assistance to Firefighters Grant	\$7,714
<b>Balance of County</b>		
20.205	Highway Planning and Construction	\$13,518,915
93.778	Medical Assistance Program	\$11,343,323
10.551	Supplemental Nutrition Assistance	\$2,657,895
84.027	Special Education Grants to States	\$1,385,458
93.558	Temporary Assistance for Needy Families	\$908,662








# **MADISON COUNTY PROFILE**

Total Federal Funding	\$57,608,896	Census Based Per Capita	\$1,184
Census Based Funding	\$8,771,217	Per Capita Rank	45
Percent Census Based Funding	15.2%	Response Rate	45%
% Census Based Funding Rank	35	Response Rate Rank	50

CFDA Number	Program Name	FY 07 Obligation
Ennis		
84.358	Rural Education	\$19,911
Sheridan		
84.358	Rural Education	\$22,744
Twin Bridges		
84.358	Rural Education	\$10,843
Balance of County		
93.778	Medical Assistance Program	\$4,125,557
10.766	Community Facilities Loans and Grants	\$2,000,000
20.205	Highway Planning and Construction	\$1,693,350
93.558	Temporary Assistance for Needy Families	\$330,478
84.01	Title I Grants to Local Education	\$127,385








# **MCCONE COUNTY PROFILE**

Total Federal Funding	\$58,410,926	Census Based Per Capita	\$1,061
Census Based Funding	\$1,819,985	Per Capita Rank	52
Percent Census Based Funding	3.1%	Response Rate	52%
% Census Based Funding Rank	55	Response Rate Rank	47

CFDA Number	Program Name	FY 07 Obligation
Circle		
84.358	Rural Education	\$22,333
<b>Balance of County</b>		
93.778	Medical Assistance Program	\$1,190,517
10.551	Supplemental Nutrition Assistance	\$284,145
93.558	Temporary Assistance for Needy Families	\$95,373
20.205	Highway Planning and Construction	\$59,245
84.01	Title I Grants to Local Education	\$43,041








### **MEAGHER COUNTY PROFILE**

Total Federal Funding	\$20,065,710	Census Based Per Capita	\$1,513
Census Based Funding	\$2,866,253	Per Capita Rank	33
Percent Census Based Funding	14.3%	Response Rate	46%
% Census Based Funding Rank	36	Response Rate Rank	49

CFDA Number	Program Name	FY 07 Obligation
White Sulphur Sprin	ngs	
97.044	Assistance to Firefighters Grant	\$97,050
84.358	Rural Education	\$19,244
Balance of County		
93.778	Medical Assistance Program	\$1,163,417
20.205	Highway Planning and Construction	\$1,136,349
10.551	Supplemental Nutrition Assistance	\$104,302
93.558	Temporary Assistance for Needy Families	\$93,195
84.01	Title I Grants to Local Education	\$56,200








# **MINERAL COUNTY PROFILE**

Total Federal Funding	\$57,546,403	Census Based Per Capita \$5,54	
Census Based Funding	\$21,451,361	Per Capita Rank	5
Percent Census Based Funding	37.3%	Response Rate	56%
% Census Based Funding Rank	3	Response Rate Rank	45

CFDA Number	Program Name	FY 07 Obligation
Alberton		
84.358	Rural Education	\$1,737
Superior		
97.044	Assistance to Firefighters Grant	\$140,290
84.358	Rural Education	\$7,070
Balance of County		
20.205	Highway Planning and Construction	\$17,662,893
93.778	Medical Assistance Program	\$2,338,880
10.551	Supplemental Nutrition Assistance	\$519,831
93.558	Temporary Assistance for Needy Families	\$187,357
93.568	Low-Income Home Energy Assistance	\$150,811








# **MISSOULA COUNTY PROFILE**

Total Federal Funding	\$763,926,371	Census Based Per Capita	\$1,239
Census Based Funding	\$130,907,748	Per Capita Rank	42
Percent Census Based Funding	17.1%	Response Rate	71%
% Census Based Funding Rank	24	Response Rate Rank	7

CFDA Number	Program Name	FY 07 Obligation
Missoula		
84.063	Federal Pell Grant Program	\$8,380,739
93.6	Head Start	\$2,456,834
20.507	Federal Transit Formula Grants	\$1,315,688
14.225	Community Development Block Grants	\$742,500
14.218	Community Development Block Grants	\$643,038
<b>Balance of County</b>		
93.778	Medical Assistance Program	\$57,690,347
20.205	Highway Planning and Construction	\$32,006,764
10.551	Supplemental Nutrition Assistance	\$8,280,335
93.558	Temporary Assistance for Needy Families	\$4,621,319
84.027	Special Education Grants to States	\$2,464,422








### **MUSSELSHELL COUNTY PROFILE**

Total Federal Funding	\$40,670,969	Census Based Per Capita	\$1,071
Census Based Funding	\$4,786,490	Per Capita Rank	51
Percent Census Based Funding	11.8%	Response Rate	65%
% Census Based Funding Rank	42	Response Rate Rank	25

CFDA Number	Program Name	FY 07 Obligation
Melstone		
97.044	Assistance to Firefighters Grant	\$85,500
84.358	Rural Education	\$28,128
Roundup		
97.044	Assistance to Firefighters Grant	\$151,264
84.358	Rural Education	\$7,980
Balance of County		
93.778	Medical Assistance Program	\$2,708,016
20.205	Highway Planning and Construction	\$769,378
10.551	Supplemental Nutrition Assistance	\$307,757
93.558	Temporary Assistance for Needy Families	\$216,923
84.01	Title I Grants to Local Education	\$139,408








# **PARK COUNTY PROFILE**

### 2007 Census Based Federal Funding

Total Federal Funding	\$147,732,861	Census Based Per Capita	\$1,130
Census Based Funding	\$18,158,331	Per Capita Rank	49
Percent Census Based Funding	12.3%	Response Rate	63%
% Census Based Funding Rank	40	Response Rate Rank	33

CFDA Number	Program Name	FY 07 Obligation
Livingston		
97.044	Assistance to Firefighters Grant	\$66,629
84.358	Rural Education	\$20,985
Balance of County		
93.778	Medical Assistance Program	\$9,450,660
20.205	Highway Planning and Construction	\$3,412,537
84.027	Special Education Grants to States	\$974,313
10.551	Supplemental Nutrition Assistance	\$973,124
93.558	Temporary Assistance for Needy Families	\$757,052







### **PETROLEUM COUNTY PROFILE**


### 2007 Census Based Federal Funding

Total Federal Funding	\$10,649,613	Census Based Per Capita	\$4,447
Census Based Funding	\$1,925,484	Per Capita Rank	8
Percent Census Based Funding	18.1%	Response Rate	N/A
% Census Based Funding Rank	20	Response Rate Rank	N/A

N/A Sample size to small for disclosure

CFDA Number	Program Name	FY 07 Obligation
Winnett		
84.358	Rural Education	\$12,967
Balance of County		
20.205	Highway Planning and Construction	\$1,506,596
93.778	Medical Assistance Program	\$296,875
93.558	Temporary Assistance for Needy Families	\$23,783
	Block Grants for Prevention and	
93.959	Treatment of Substance Abuse	\$16,313
10.555	National School Lunch Program	\$16,046








# **PHILLIPS COUNTY PROFILE**

#### 2007 Census Based Federal Funding

Total Federal Funding	\$121,124,293	Census Based Per Capita	\$12,283
Census Based Funding	\$48,323,159	Per Capita Rank	2
Percent Census Based Funding	39.9%	Response Rate	61%
% Census Based Funding Rank	2	Response Rate Rank	38

CFDA Number	Program Name	FY 07 Obligation
Dodson		
84.358	Rural Education	\$23,440
Malta		
84.358	Rural Education	\$1,411
Saco		
84.358	Rural Education	\$29,106
Balance of County	y	
20.205	Highway Planning and Construction	\$43,450,325
93.778	Medical Assistance Program	\$2,770,647
10.76	Water and Waste Systems	\$435,000
10.551	Supplemental Nutrition Assistance	\$396,643
10.76	Water and Waste Systems	\$224,000








## **PONDERA COUNTY PROFILE**

Total Federal Funding	\$112,061,292 Census Based Per Capita		\$1,924	
Census Based Funding	\$11,390,030		Per Capita Rank	25
Percent Census Based Funding	10.2%		Response Rate	72%
% Census Based Funding Rank	44		Response Rate Rank	5

CFDA Number	Program Name	FY 07 Obligation
Conrad		
84.358	Rural Education	\$18,621
Valier		
10.427	Rural Rental Assistance Payments	\$70,224
84.358	Rural Education	\$26,478
Balance of County	1	
93.778	Medical Assistance Program	\$3,868,425
20.205	Highway Planning and Construction	\$3,577,891
84.027	Special Education Grants to States	\$862,127
10.76	Water and Waste Systems	\$765,000
10.551	Supplemental Nutrition Assistance	\$636,725







## **POWDER RIVER COUNTY PROFILE**


#### 2007 Census Based Federal Funding

Total Federal Funding	\$24,657,360	Census Based Per Capita	\$2,435
Census Based Funding	\$4,134,064	Per Capita Rank	17
Percent Census Based Funding	16.8%	Response Rate	N/A
% Census Based Funding Rank	28	Response Rate Rank	N/A

N/A Sample size to small for disclosure

CFDA Number	Program Name	FY 07 Obligation
Broadus		
84.358	Rural Education	\$31,613
<b>Balance of County</b>		
20.205	Highway Planning and Construction	\$2,311,484
93.778	Medical Assistance Program	\$1,118,856
84.027	Special Education Grants to States	\$353,276
93.558	Temporary Assistance for Needy Families	\$89,626
10.551	Supplemental Nutrition Assistance	\$64,583








## **POWELL COUNTY PROFILE**

### 2007 Census Based Federal Funding

Total Federal Funding	\$50,572,834	50,572,834 Census Based Per Capita		\$1,655
Census Based Funding	\$11,773,030		Per Capita Rank	30
Percent Census Based Funding	23.3%		Response Rate	65%
% Census Based Funding Rank	13		Response Rate Rank	26

CFDA Number Program Name		FY 07 Obligation	
Balance of County			
20.205	Highway Planning and Construction	\$4,412,756	
93.778	Medical Assistance Program	\$4,323,671	
84.027	Special Education Grants to States	\$1,296,019	
10.551	Supplemental Nutrition Assistance	\$492,826	
93.558	Temporary Assistance for Needy Families	\$346,350	








## **PRAIRIE COUNTY PROFILE**

Total Federal Funding	\$24,042,512	Census Based Per Capita	\$4,049
Census Based Funding	\$4,223,309	Per Capita Rank	9
Percent Census Based Funding	17.6%	Response Rate	62%
% Census Based Funding Rank	23	Response Rate Rank	37

CFDA Number	Program Name	FY 07 Obligation
Terry		
84.358	Rural Education	\$8,136
<b>Balance of County</b>		
20.205	Highway Planning and Construction	\$3,254,740
93.778	Medical Assistance Program	\$722,019
93.558	Temporary Assistance for Needy Families	\$57,837
10.551	Supplemental Nutrition Assistance	\$42,959
84.01	Title I Grants to Local Education	\$39,527








# **RAVALLI COUNTY PROFILE**

#### 2007 Census Based Federal Funding

Total Federal Funding		\$333,801,496		Census Based Per Capita		\$1,308
Census Based Funding		\$52,746,350		Per Capita Rank		41
Percent Census Based Funding		15.8%		Response Rate		71%
% Census Based Fu	nding Rank	33		Response Rat	e Rank	8
CFDA Number	CFDA Number Program Name				FY 07 Oblig	nation
CFDA Nullibel	FIOGRAFIE	ame				Jalion
Darby						
10.76	Water and	Waste Systems			\$1,	543,000
10.76	Water and	Waste Systems			\$	640,790
97.044	Assistance	to Firefighters G	ra	nt	\$	215,175
Hanne Maria						
Hamilton					<u> </u>	004 040
93.6	Head Start					631,619
14.225		Development B			\$297,000	
14.231		Shelter Grants I				\$35,700
16.738	Justice Ass	istance Grant Pr	0	gram		\$15,161
Pinesdale Town						
10.76	Water and	Waste Systems			\$	402,000
10.76	Water and	Waste Systems			\$	153,270
Stevensville						
84.358	Rural Educ	ation				\$40,667
10.769		ess Enterprise C	Gra	ants		\$40,000
						+ ,
Balance of County	1					
93.778		sistance Progran				720,747
20.205		anning and Cons				468,834
10.551		mental Nutrition Assistance				308,835
93.558		Assistance for Needy Families				739,950
84.027	Special Edu	ucation Grants to	) 8	States	\$1,	221,229








## **RICHLAND COUNTY PROFILE**

Total Federal Funding	\$97,505,742	Census Based Per Capita	\$1,798
Census Based Funding	\$16,485,411	Per Capita Rank	28
Percent Census Based Funding	16.9%	Response Rate	71%
% Census Based Funding Rank	27	Response Rate Rank	9

CFDA Number	Program Name	FY 07 Obligation
Fairview		
84.358	Rural Education	\$30,329
Sidney		
14.872	Public Housing Capital Fund	\$186,182
84.358	Rural Education	\$34,483
<b>Balance of County</b>	,	
20.205	Highway Planning and Construction	\$7,445,656
93.778	Medical Assistance Program	\$5,821,306
10.551	Supplemental Nutrition Assistance	\$791,430
93.558	Temporary Assistance for Needy Families	\$466,320
84.027	Special Education Grants to States	\$421,736








## **ROOSEVELT COUNTY PROFILE**

#### 2007 Census Based Federal Funding

Total Federal Fundi	ng	\$157,886,236	Census Bas	ed Per Capita	\$2,523
Census Based Funding		\$25,563,878	Per Capita Rank		16
Percent Census Ba	sed Funding	nding 16.2% Response Rate		ate	68%
Census Based Funding Rank 31 Response R		Response R	ate Rank	19	
CFDA Number	Program Na	me		FY 07 Oblig	ation
Bainville					
84.358	Rural Educa	tion			\$10,302
Brockton					
84.358	Rural Educa	tion			\$12,425
Culbertson					
84.358	Rural Educa	tion			\$32,886
Froid					
84.358	Rural Educa	tion			\$30,644
Poplar					
93.6	Head Start			\$1,	875,622
84.063		Grant Program			446,948
93.596	Child Care a	Child Care and Development Fund			307,391
10.427	Rural Renta	Assistance Payn	nents	\$2	245,408
93.575	Child Care a	nd Development	Block Grant	\$	185,314
Wolf Point					
97.044	Assistance t	o Firefighters Gra	nt		\$17,100
84.358	Rural Educa	tion			\$15,347
Tribal					
14.867	Indian Housi	ing Block Grants		\$5,4	493,008
14.867	Indian Hous	ing Block Grants		\$	575,890
17.265	Native Amer	ican Employment	& Training	\$	138,852
93.047	Special Prog	grams for the Agir	ig Title VI	\$	116,980
Balance of County	7				
93.778	Medical Ass	Medical Assistance Program			395,188
20.205	Highway Pla	lighway Planning and Construction			389,393
10.551	Supplement	pplemental Nutrition Assistance			141,263
84.01	Title I Grants	s to Local Education			761,271
10.555	National Sch	ool Lunch Progra	im	\$	627,570








## **ROSEBUD COUNTY PROFILE**

#### 2007 Census Based Federal Funding

Total Federal Funding	\$88,873,458	Census Based Per Capita	\$1,836
Census Based Funding	\$16,822,731	Per Capita Rank	27
Percent Census Based Funding	18.9%	Response Rate	58%
% Census Based Funding Rank	19	Response Rate Rank	43

CFDA Number	Program Name	FY 07 Obligation
Colstrip		
84.358	Rural Education	\$42,073
10.769	Rural Business Enterprise Grants	\$20,000
Forsyth	1	
84.358	Rural Education	\$25,216
15.228	Wild land Urban Interface Fire Assistance	\$20,000
Tribal		
14.867	Indian Housing Block Grants	\$3,214,470
17.265	Native American Employment & Training	\$300,921
93.047	Special Programs for the Aging Title VI	\$93,860
Balance of County		
93.778	Medical Assistance Program	\$5,650,284
20.205	0.205 Highway Planning and Construction	
93.6	Head Start	\$1,307,689
10.551	Supplemental Nutrition Assistance	\$1,299,461
93.558	Temporary Assistance for Needy Families	\$452,623







## **SANDERS COUNTY PROFILE**

#### 2007 Census Based Federal Funding

Total Federal Funding	\$92,745,568 Census Based Per Capita		\$1,440	
Census Based Funding	\$15,855,802		Per Capita Rank	35
Percent Census Based Funding	17.1%		Response Rate	60%
% Census Based Funding Rank	25		Response Rate Rank	40

CFDA Number	Program Name	FY 07 Obligation
Hot Springs		
84.358	Rural Education	\$12,872
Plains		
84.358	Rural Education	\$35,400
Thompson Falls		
14.231	Emergency Shelter Grants Program	\$56,964
10.427	Rural Rental Assistance Payments	\$53,683
84.358	Rural Education	\$26,112
16.738	Justice Assistance Grant Program	\$11,878
Balance of County		
93.778	Medical Assistance Program	\$6,158,525
20.205	Highway Planning and Construction	\$5,963,913
10.551	Supplemental Nutrition Assistance	\$1,002,126
84.027	Special Education Grants to States	\$625,503
93.558	Temporary Assistance for Needy Families	\$493,332








### **SHERIDAN COUNTY PROFILE**

#### 2007 Census Based Federal Funding

Total Federal Funding	\$87,764,532	Census Based Per Capita \$		\$1,175
Census Based Funding	\$3,952,601		Per Capita Rank	46
Percent Census Based Funding	4.5%		Response Rate	61%
% Census Based Funding Rank	53		Response Rate Rank	39

CFDA Number	Program Name	FY 07 Obligation
Medicine Lake		
84.358	Rural Education	\$4,096
Plentywood		
97.044	Assistance to Firefighters Grant	\$42,075
84.358	Rural Education	\$16,793
Westby		
84.358	Rural Education	\$15,555
Balance of County	1	
93.778	Medical Assistance Program	\$2,471,962
20.205	Highway Planning and Construction	\$350,371
84.027	Special Education Grants to States	\$310,886
93.558	Temporary Assistance for Needy Families	\$198,019
10.551	Supplemental Nutrition Assistance	\$130,036








## **SILVER BOW COUNTY PROFILE**

Total Federal Funding	\$285,892,857	Census Based Per Capita	\$1,351
Census Based Funding	\$44,046,549	Per Capita Rank	40
Percent Census Based Funding	15.4%	Response Rate	69%
% Census Based Funding Rank	34	Response Rate Rank	16

CFDA Number	Program Name	FY 07 Obligation
Butte		
84.063	Federal Pell Grant Program	\$1,948,249
97.044	Assistance to Firefighters Grant	\$1,561,689
93.6	Head Start	\$961,954
14.872	Public Housing Capital Fund	\$513,041
14.157	Supportive Housing for the Elderly	\$221,441
<b>Balance of County</b>		
93.778	Medical Assistance Program	\$20,839,147
20.205	Highway Planning and Construction	\$4,560,084
	Supplemental Nutrition Assistance	
10.551	Program	\$4,241,468
84.027	Special Education Grants to States	\$1,814,283
93.558	Temporary Assistance for Needy Families	\$1,669,331








### **STILLWATER COUNTY PROFILE**

Total Federal Funding	\$75,857,325	325 Census Based Per Capita		\$1,588
Census Based Funding	\$13,703,334		Per Capita Rank	31
Percent Census Based Funding	18.1%		Response Rate	64%
% Census Based Funding Rank	21		Response Rate Rank	29

CFDA Number	Program Name	FY 07 Obligation
Columbus		
97.044	Assistance to Firefighters Grant	\$282,905
10.427	Rural Rental Assistance Payments	\$199,394
84.358	Rural Education	\$45,603
<b>Balance of County</b>		
20.205	Highway Planning and Construction	\$6,384,471
93.778	Medical Assistance Program	\$4,934,891
84.027	Special Education Grants to States	\$402,238
93.558	Temporary Assistance for Needy Families	\$395,312
10.551	Supplemental Nutrition Assistance	\$295,465








## **SWEET GRASS COUNTY PROFILE**

Total Federal Funding	\$35,828,275 Census Based Per Capita		\$3,251	
Census Based Funding	\$12,332,494	F	Per Capita Rank	11
Percent Census Based Funding	34.4%	F	Response Rate	64%
% Census Based Funding Rank	4	F	Response Rate Rank	30

CFDA Number	Program Name	FY 07 Obligation
Big Timber		
15.228	Wild land Urban Interface Fire Assistance	\$140,000
84.358	Rural Education	\$44,262
Balance of County		
20.205	Highway Planning and Construction	\$9,160,921
93.778	Medical Assistance Program	\$2,173,280
84.027 Special Education Grants to States		\$179,852
93.558	Temporary Assistance for Needy Families	\$174,094
10.551	Supplemental Nutrition Assistance	\$156,948








## **TETON COUNTY PROFILE**

Total Federal Funding	\$94,189,519	Census Based Per Capita		\$1,144
Census Based Funding	\$6,869,789		Per Capita Rank	47
Percent Census Based Funding	7.3%		Response Rate	74%
% Census Based Funding Rank	48		Response Rate Rank	2

CFDA Number	Program Name	FY 07 Obligation
Choteau		
10.427	Rural Rental Assistance Payments	\$352,774
97.044	Assistance to Firefighters Grant	\$29,355
84.358	Rural Education	\$27,465
Dutton		
84.358	Rural Education	\$1,618
Fairfield		
84.358	Rural Education	\$57,561
Balance of County		
93.778	Medical Assistance Program	\$3,881,071
20.205	Highway Planning and Construction	\$1,150,833
10.551	Supplemental Nutrition Assistance	\$345,491
93.558	93.558 Temporary Assistance for Needy Families	
84.01	Title I Grants to Local Education	\$126,556








## **TOOLE COUNTY PROFILE**

Total Federal Funding	\$81,287,055	Census Based Per Capita	\$1,403
Census Based Funding	\$7,241,675	Per Capita Rank	37
Percent Census Based Funding	8.9%	Response Rate	70%
% Census Based Funding Rank	46	Response Rate Rank	12

CFDA Number	Program Name	FY 07 Obligation
Sunburst		
97.044	Assistance to Firefighters Grant	\$157,500
84.358	Rural Education	\$10,789
<b>Balance of County</b>		
93.778	Medical Assistance Program	\$3,171,700
20.205	Highway Planning and Construction	\$2,813,073
10.551 Supplemental Nutrition Assistance		\$288,589
93.558	Temporary Assistance for Needy Families	\$254,072
93.568	Low-Income Home Energy Assistance	\$97,952








## **TREASURE COUNTY PROFILE**

Total Federal Funding	\$14,752,351	Census Based Per Capita		\$2,839
Census Based Funding	\$1,839,456		Per Capita Rank	14
Percent Census Based Funding	12.5%		Response Rate	74%
% Census Based Funding Rank	39		Response Rate Rank	3

CFDA Number	Program Name	FY 07 Obligation
Hysham		
84.358	Rural Education	\$11,264
<b>Balance of County</b>		
10.76	Water and Waste Systems	\$669,000
93.778	Medical Assistance Program	\$518,480
10.763	Emergency Community Water Assistance	\$409,000
20.205	Highway Planning and Construction	\$62,391
93.558	Temporary Assistance for Needy Families	\$41,531








# VALLEY COUNTY PROFILE

Total Federal Funding	\$138,468,837	Census Based Per Capita	\$1,374
Census Based Funding	\$9,461,655	Per Capita Rank	39
Percent Census Based Funding	6.8%	Response Rate	52%
% Census Based Funding Rank	49	Response Rate Rank	48

CFDA Number	Program Name	FY 07 Obligation
Glasgow		
14.872	Public Housing Capital Fund	\$101,677
10.433	Rural Housing Preservation Grants	\$26,409
10.769	Rural Business Enterprise Grants	\$13,000
Nashua		
84.358	Rural Education	\$14,137
97.044	Assistance to Firefighters Grant	\$2,768
Opheim		
84.358	Rural Education	\$9,594
Balance of County		
93.778	Medical Assistance Program	\$4,621,755
20.205	Highway Planning and Construction	\$2,407,348
10.551	.551 Supplemental Nutrition Assistance	
93.558	93.558 Temporary Assistance for Needy Families	
84.01	84.01 Title I Grants to Local Education	








## WHEATLAND COUNTY PROFILE

Total Federal Funding	\$27,732,727	Census Based Per Capita	\$1,392
Census Based Funding	\$2,759,775	Per Capita Rank	38
Percent Census Based Funding	10.0%	Response Rate	58%
% Census Based Funding Rank	45	Response Rate Rank	44

CFDA Number	Program Name	FY 07 Obligation
Harlowton		
84.358	Rural Education	\$23,498
Judith Gap		
97.044	Assistance to Firefighters Grant	\$44,673
84.358	Rural Education	\$24,259
<b>Balance of County</b>		
93.778	Medical Assistance Program	\$1,360,331
20.205	Highway Planning and Construction	\$737,247
10.551 Supplemental Nutrition Assistance		\$186,981
93.558	Temporary Assistance for Needy Families	\$108,970
84.01	Title I Grants to Local Education	\$73,206








## WIBAUX COUNTY PROFILE

Total Federal Funding	\$26,826,279	Census Based Per Capita	\$15,155
Census Based Funding	<b>\$13,518,332</b> Per Capita Rank		1
Percent Census Based Funding	50.4%	Response Rate	54%
% Census Based Funding Rank	1	Response Rate Rank	46

CFDA Number	Program Name	FY 07 Obligation
Wibaux		
84.358	Rural Education	\$9,207
<b>Balance of County</b>		
20.205	Highway Planning and Construction	\$12,621,927
93.778	Medical Assistance Program	\$643,131
10.551	10.551 Supplemental Nutrition Assistance	
93.558	Temporary Assistance for Needy Families	\$51,514
10.555	National School Lunch Program	\$33,973







## **YELLOWSTONE COUNTY PROFILE**

Total Federal Funding	\$1,051,597,482	Census Based Per Capita	\$1,022
Census Based Funding	\$142,858,253	Per Capita Rank	53
Percent Census Based Funding	13.6%	13.6% Response Rate 7	
% Census Based Funding Rank	38	Response Rate Rank 1	

CFDA Number	Program Name	FY 07 Obligation
Billings		
84.063	Federal Pell Grant Program	\$3,908,353
93.6	Head Start	\$3,823,665
20.507	Federal Transit Formula Grants	\$1,230,011
14.225	Community Development Block Grants	\$792,000
14.218	Community Development Block Grants	\$726,175
Broadview		
84.358	Rural Education	\$38,740
<b>Balance of County</b>		
93.778	Medical Assistance Program	\$77,893,593
20.205	Highway Planning and Construction	\$17,221,688
10.551	Supplemental Nutrition Assistance	\$9,158,389
93.558	Temporary Assistance for Needy Families	\$6,239,710
10.555	National School Lunch Program	\$6,086,823



