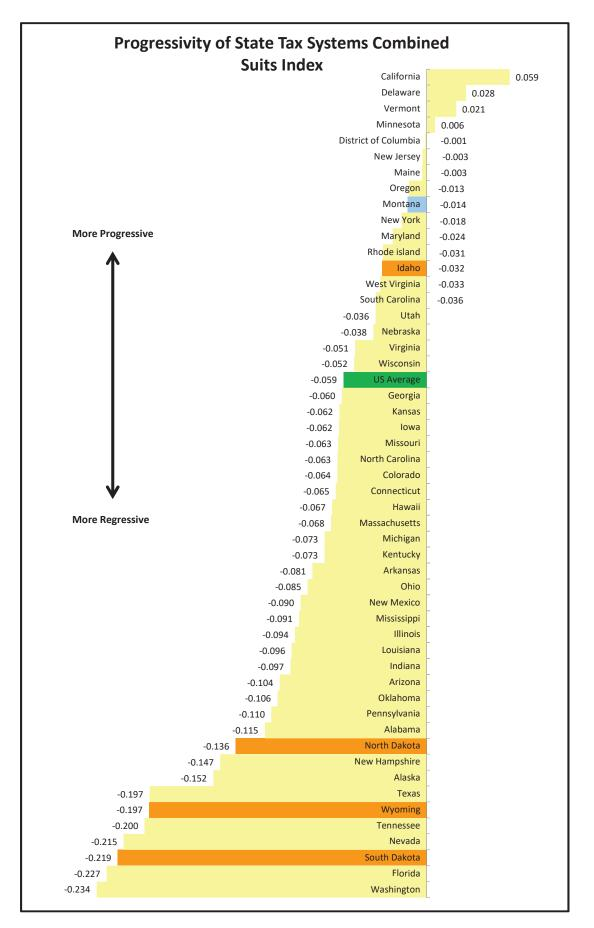


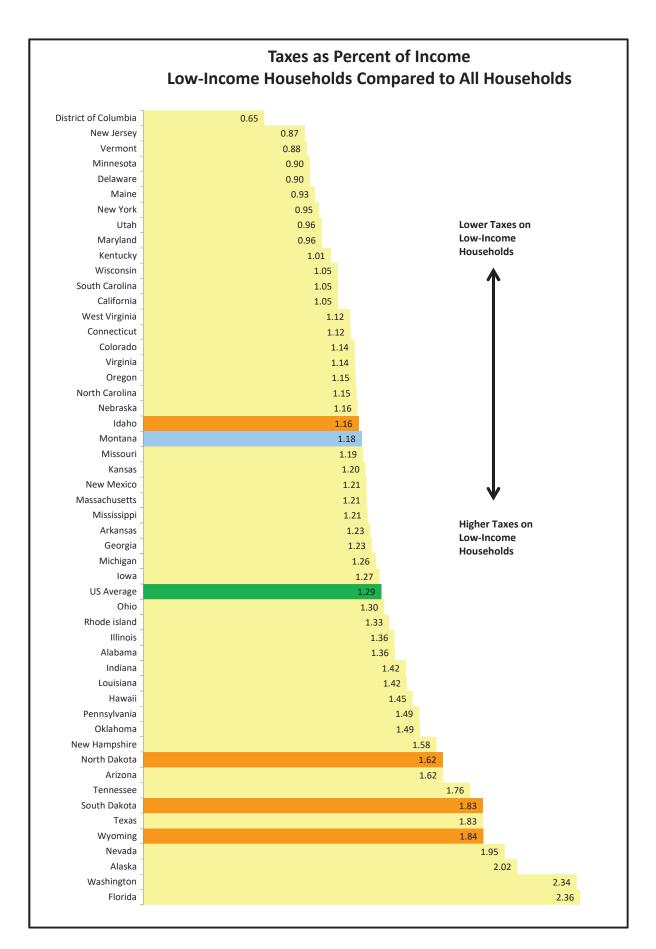
Montana Department of REVENUE

Progressivity of St	ate Sales and Excise	Tax Systems
0 /	Suits Index	
	-0.248	Iowa
	-0.249	West Virginia
	-0.252	Indiana
	-0.254	Maine
	-0.254	Ohio
	-0.255	Nebraska
	-0.255	Kentucky
	-0.257	Idaho
	-0.258	Missouri
	-0.263	New Mexico
	-0.263 -0.264	Michigan Mississippi
	-0.264	Kansas
More Progressive	-0.264	North Carolina
More Progressive	-0.264	Arkansas
<b>^</b>	-0.265	South Carolina
	-0.265	Wisconsin
	-0.267	Alabama
	-0.268	Utah
	-0.268	Vermont
	-0.268	Arizona
	-0.268	New Jersey
	-0.270	Louisiana
	-0.273	North Dakota
	-0.273	Oklahoma
	-0.274	Minnesota
	-0.274	Hawaii
	-0.274	Washington
	-0.276	Colorado
₩	-0.276	Maryland
	-0.277	Tennessee
More Regressive	-0.278	Illinois
	-0.282	Georgia
	-0.282 -0.285	Virginia Rhode island
	-0.287	US Average
	-0.289	Pennsylvania
	-0.291	Connecticut
	-0.292	Texas
	-0.292	South Dakota
	0.297	New York
	0.298	Delaware
-(	0.298	Massachusetts
	.302	California
-0.3		New Hampshire
-0.311		Nevada District of Columbia
	-0.311	
-0.31		
-0.31 -0.31	2	Alaska
-0.31 -0.31 -0.31	2	Wyoming
-0.31 -0.31 -0.31 -0.319	2	Wyoming Florida
-0.31 -0.31 -0.319 -0.319 -0.343	2	Wyoming Florida Montana
-0.31 -0.31 -0.31 -0.319	2	Wyoming Florida

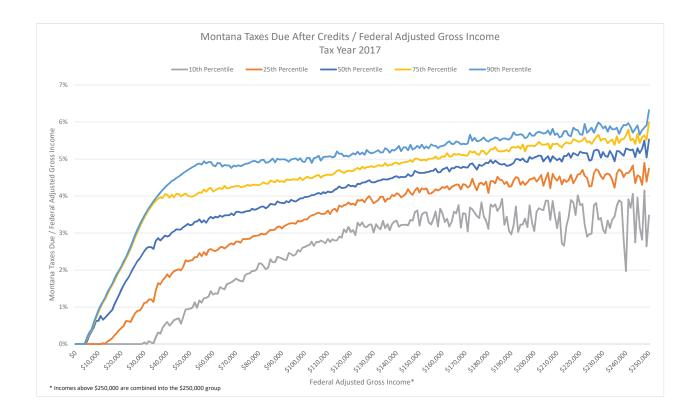














September 24, 2019