Child Care & Development Fund

Presentation to the Economic Affairs Interim Committee January 17, 2024



Best Beginnings Child Care Scholarship



Best Beginnings Scholarship Program

- Available to families who:
 - Are working or going to school,
 - Make 185% FPL or less, and
 - Need child care.
- Families choose their provider.
- Authorized for a full year.

- Each family participates in the cost of care through a copayment.
- Co-payments on sliding fee scale are affordable.
- Graduated eligibility for families over 185% at redetermination.

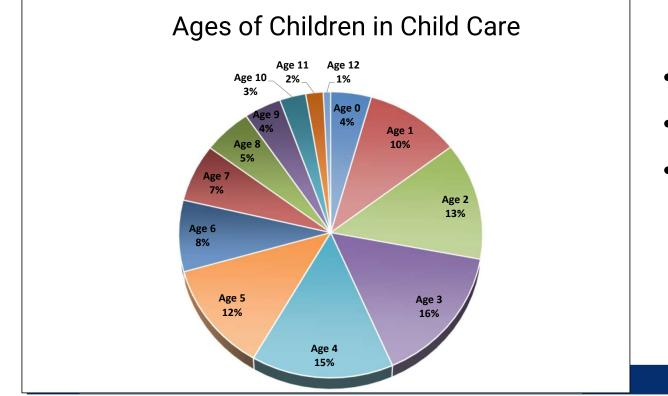


			Standa	ard Eligib	oility				
FAMILY SIZE >	2	3	4	5	6	7	8	9	10
Entry Level Income	\$778	\$980	\$1,179	\$1,379	\$1,581	\$1,781	\$1,981	\$2,180	\$2,382
.5% Co-Pay	\$10	\$10	\$10	\$10	\$10	\$10	\$10	\$11	\$12
90% FPG GMI	\$1,479	\$1,865	\$2,250	\$2,636	\$3,021	\$3,407	\$3,792	\$4,178	\$4,563
.5% Co-Pay	\$10	\$10	\$11	\$13	\$15	\$17	\$19	\$21	\$23
95% FPG GMI	\$1,561	\$1,968	\$2,375	\$2,782	\$3,189	\$3,596	\$4,003	\$4,410	\$4,817
.5% Co-Pay	\$10	\$10	\$12	\$14	\$16	\$18	\$20	\$22	\$24
100% FPG GMI	\$1,643	\$2,072	\$2,500	\$2,928	\$3,357	\$3,785	\$4,213	\$4,642	\$5,070
.5% Co-Pay	\$10	\$10	\$13	\$15	\$17	\$19	\$21	\$23	\$25
105% FPG GMI	\$1,726	\$2,175	\$2,625	\$3,075	\$3,525	\$3,974	\$4,424	\$4,874	\$5,324
175% FPG GMI	\$2,876	\$3,625	\$4,375	\$5,125	\$5,874	\$6,624	\$7,373	\$8,123	\$8,873
8.0% Co-pay	\$230	\$290	\$350	\$410	\$470	\$530	\$590	\$650	\$710
180% FPG GMI	\$2,958	\$3,729	\$4,500	\$5,271	\$6,042	\$6,813	\$7,584	\$8,355	\$9,12
8.5% Co-pay	\$251	\$317	\$383	\$448	\$514	\$579	\$645	\$710	\$776
185% FPG GMI	\$3,040	\$3,833	\$4,625	\$5,417	\$6,210	\$7,002	\$7,795	\$8,587	MAX
9.0% Co-pay	\$274	\$345	\$416	\$488	\$559	\$630	\$702	\$773	ENTR
			Gradua	ted Eligi	bility				
FAMILY SIZE >	2	3	4	5	6	7	8	9	10
190% FPG GMI 9.0% Co-pay	\$3,122 <i>\$281</i>	\$3,936 <i>\$354</i>	\$4,750 <i>\$428</i>	\$5,564 <i>\$501</i>	\$6,378 <i>\$574</i>	\$7,192 <i>\$647</i>	\$8,005 <i>\$720</i>	\$8,819 <i>\$794</i>	Over 8 SMI
195% FPG GMI 9.0% Co-pay	\$3,205 <i>\$288</i>	\$4,040 \$364	\$4,875 <i>\$</i> 439	\$5,710 <i>\$514</i>	\$6,546 \$589	\$7,381 <i>\$664</i>	\$8,216 <i>\$</i> 739		_
200% FPG GMI	\$3,287	\$4,143	\$5,000	\$5,857	\$6,713	\$7,570	\$8,427	E	хіт



Sliding Fee Scale

BBS Participation SFY2023



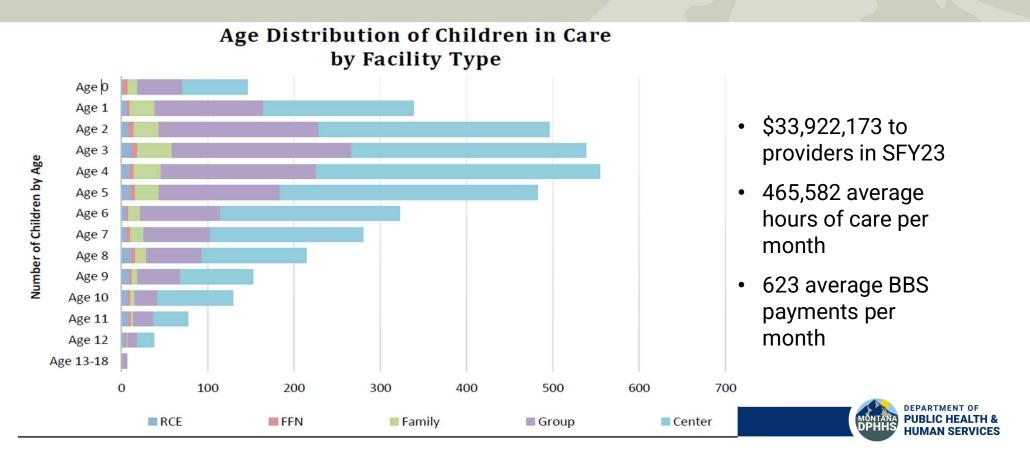
• 4,669 Families

- 6,677 Children
- 70% of children in BBS are between 0-6 years old.



Best Beginnings Scholarship Managerial Report: https://dphhs.mt.gov/StatisticalInformation/childcare

BBS Child Care Provider Participation



Market Rate Survey



Market Rate Survey

- The Market Rate Survey is an analysis of price information obtained from child care providers.
- Data collection and analysis are valid and reliable. Conducted by Montana State University.
- Used to set Best Beginnings Scholarship reimbursement rates.
- Federal CCDF rule requires triennial survey.



MRS – How Are Rates Calculated?

Geographic Location

- Facility Type
 - Center
 - Group
 - Family
- Ages of Children
 - Infant (less than 1 year)
 - Toddler (2 to 3 years)
 - Preschool (3 to 5)
 - School (6 years +)
- Hours of Care
 - Daily rate



Rates are calculated based on:

MRS – Reimbursement Rates

- Equal Access 75th percentile.
- Timely and reliable payments to providers.
- Subsidy cannot pay more for services charged to the general public for the same services.
- Incentives for non-traditional hours, quality level, and caring for children with special needs.



Proposed Rates from the 2023 MRS

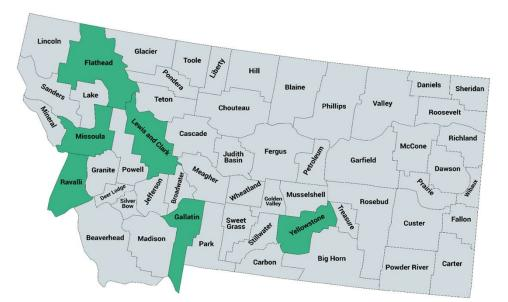
	Center					
Current BBS Rates	Infant/Toddler	\$45				
	Preschool	\$40				
	School Age	\$40				
	Group					
	Infant/Toddler	\$35				
	Preschool	\$35				
	School Age	\$33				
	Family					
	Infant/Toddler	\$35				
	Preschool	\$35				
	School Age	\$30				

	Center				
	Infant/Toddler	\$58			
	Preschool	\$55			
	School Age	\$50			
2024	Group				
Proposed	Infant/Toddler	\$48			
BBS	Preschool	\$45			
Rates	School Age	\$45			
Family					
	Infant/Toddler	\$45			
	Preschool	\$40			
	School Age	\$40			



High Growth Counties

- Flathead
- Gallatin
- Lewis and Clark
- Missoula
- Ravalli
- Yellowstone





Child Care Licensing Project



Project Scope

- Assessed child care licensing strengths and gaps.
- Analyzed, and recommended opportunities to clarify, streamline, align, or otherwise improve statutes and regulations.
- Conducted value stream and business process mapping and develop re-engineering recommendations.
- Looked at data systems and how they could better support business process improvements.
- Developed policies and procedures.



Data & Resources

- Child Care Capacity and Best Beginnings Authorizations: <u>https://dphhs.mt.gov/InteractiveDashboards/ChildCareCapacityandSubsidyAuthorizations</u>
- Montana Child Care & Development Fund Information: <u>https://dphhs.mt.gov/ecfsd/childcare/childcareanddevelopmentfund</u>
- Child Care Managerial Reports: https://dphhs.mt.gov/StatisticalInformation/childcare
- Montana CCDF State Plan: <u>https://dphhs.mt.gov/assets/ecfsd/childcare/Montana_stplan_pdf_2022.pdf</u>
- Child Care Market Rate Survey: <u>https://dphhs.mt.gov/assets/ecfsd/childcare/documentsandresources/ChildCareExecutiveSummary2021.pdf</u>
- ARPA Child Care Information: <u>childcare.mt.gov</u>
- Child Care Licensing Project: https://dphhs.mt.gov/ecfsd/ChildCare/childcarelicensingproject



Questions?

Tracy Moseman, Administrator Department of Public Health and Human Services Early Childhood and Family Support Division Tracy.moseman@mt.gov

