

Childcare and the Montana Workforce

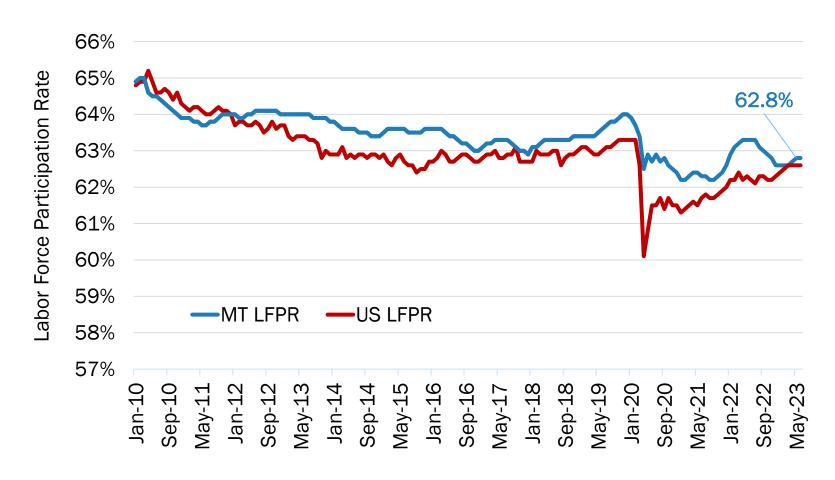


Presented to Economic Affairs Interim Committee November 2023

AMY WATSON, State Economist Montana Dept. of Labor & Industry awatson@mt.gov | 406-444-3245

Labor Force Participation Rate Declines

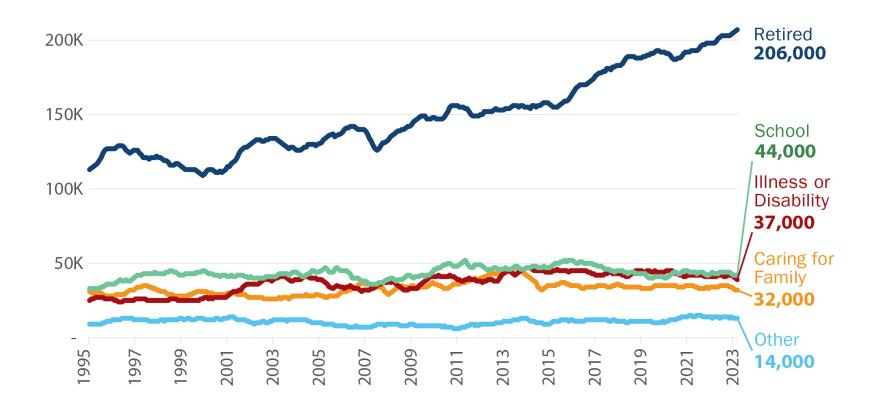
About 63% of Percent of Population Working or Actively Seeking Work





Reasons Montanans are not in the Labor Force

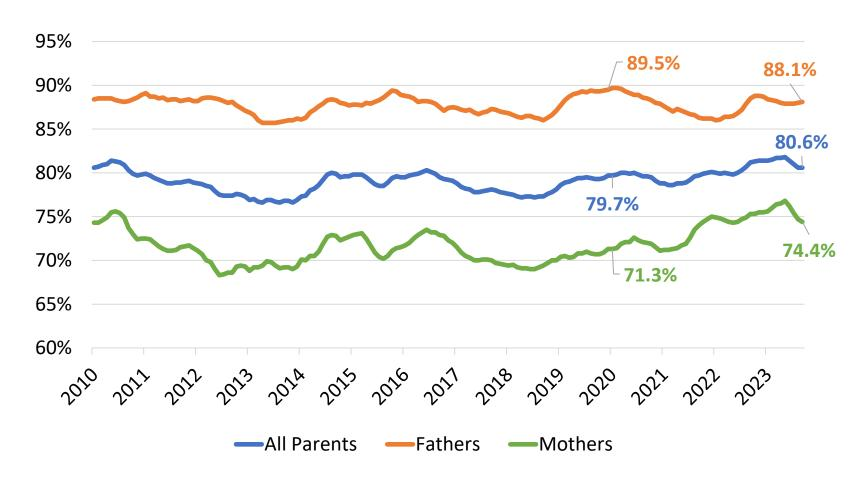
Aging Population and Increased Retirements Drive Long-run LFPR Decline





Labor Force Participation of Parents

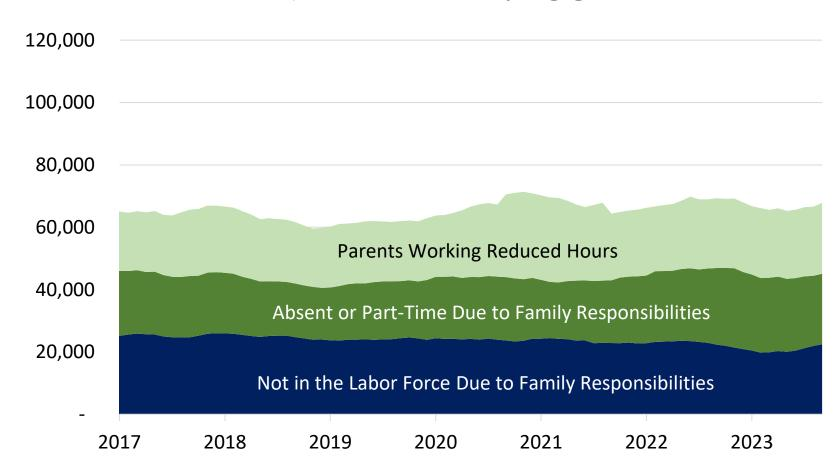
Parents are participating in the workforce at higher rates than pre-COVID





Underutilization of Parental Workforce

About 68,000 Montana parents unable to fully engage in workforce in 2022

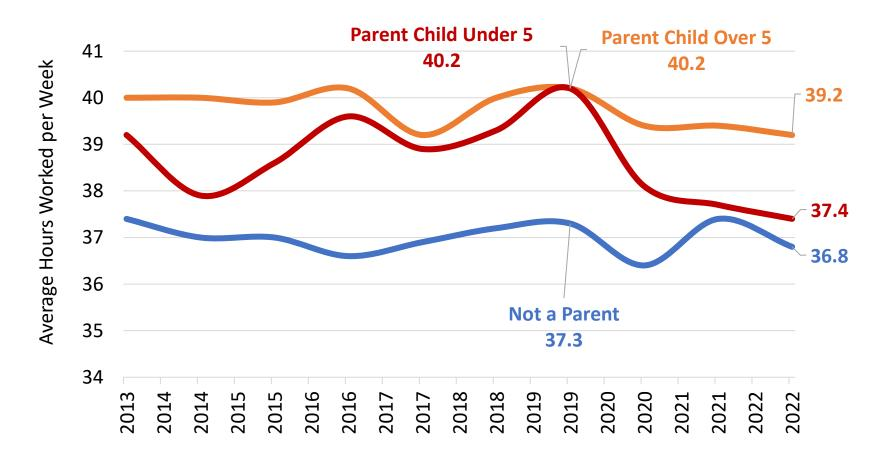






Parental Work Hours Declined

Declines post-pandemic are most significant for parents with young children

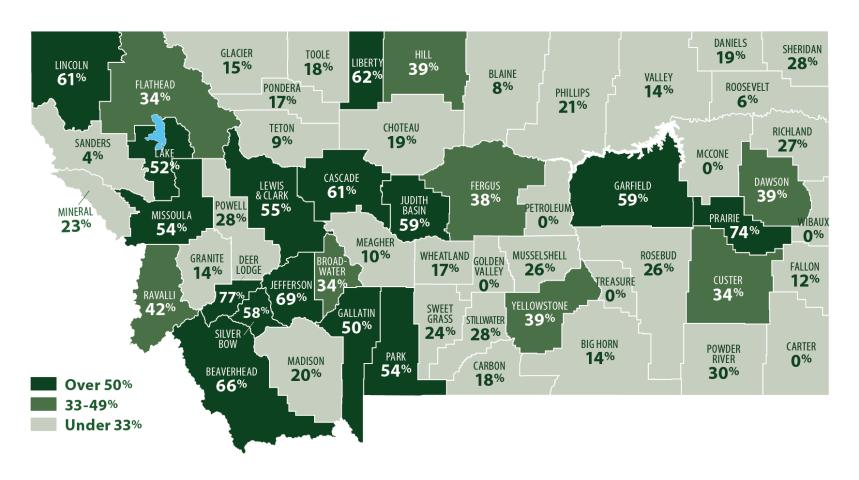


Source: MTDLI analysis of Current Population Survey microdata from IPUMS through December 2022. Published in "Childcare Supply and Demand in Montana, 2022."



Childcare Availability Limits Workforce Engagement

Licensed capacity meets only 43% of estimated demand in 2022

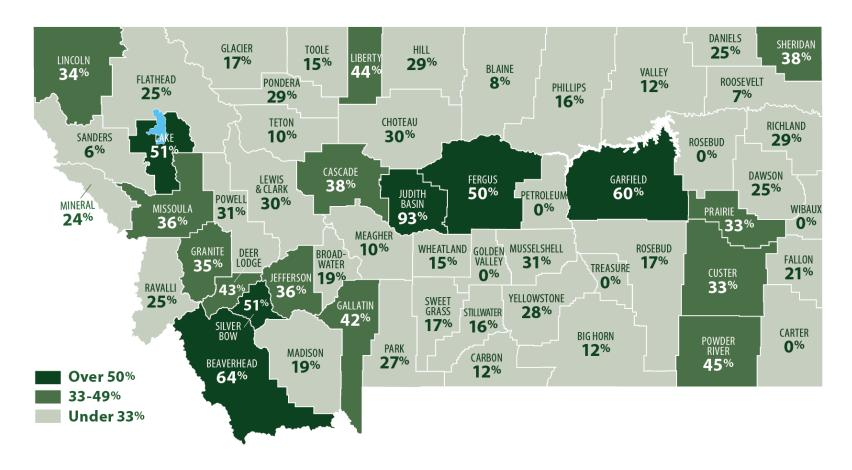






Infant Capacity Meets 31% of Estimated Demand

Licensed infant capacity as a percent of demand in 2022 by County





Early Childhood Education Workforce

High-demand and low-wages for childcare workers in Montana

Childcare workers earn an average \$12.73 per hour, which translates to about \$26,480 a year when working full-time.

Over 500 job openings per year

for childcare workers through 2032, placing the occupation in the *top 30* for number of openings.

- **56%** of openings from *turnover*
- **43%** of openings due to *retirements*

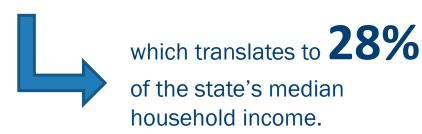


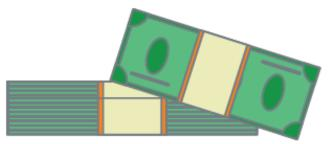




Childcare Affordability in Montana

In 2023, Montana households averaged \$18,940 in childcare expenses for children under age five.





Cost of full-time daycare for a toddler in center-based care is **\$11,700** per year.



- Cost of in-state tuition for a four-year public college
- Average rent

Source: U.S. Census Household Pulse Survey from January to May 2023. Median household income reported by 2017-2021 American Community Survey (in 2021 dollars). Child Care Aware of America's Catalyzing Growth: Using Data to Change Child Care Report Series



Montana Business Impacts

Research from MTDLI and Minneapolis Federal Reserve Bank

40% of businesses report difficulty recruiting or retaining qualified workers due to lack of childcare.

30% of Montana businesses say inadequate childcare has *prevented their company from growing*.







More information available at lmi.mt.gov/publications

Amy Watson, State Economist, MTDLI awatson@mt.gov