OFFICE OF PUBLIC INSTRUCTION STATE OF MONTANA





Teacher Recruitment and Retention

What is the Problem?

A lack of sufficient, qualified teachers and high staff turnover both threatens students' ability to learn and reduces teachers' effectiveness. The problem of recruiting qualified educators is truly a double-edged challenge. The solution to such a complex and layered problem may be unable to be found using traditional methods.

Understanding the Problem

Reports indicate that students and other professionals are not seeking careers in education for similar reasons to why educators are leaving the profession. While not all states track this data, it appears that prior to the pandemic, the teacher turnover rate consistently ranged from 12-14%. Montana's teacher turnover rate was consistent with these numbers. However, post-pandemic turnover rates seem to have increased by a minimum of two percentage points. In simple terms, with roughly 8,000 teachers in Montana, the state needed to fill around 1,000 teaching positions heading into the 2023-24 school year, as evident from the 1,039 open positions listed. However, filling 1,039 educator openings is only part of the problem. According to the most recent data from the Montana University System (MUS), there were only 383 education graduates in 2022, and in 2021, 86% of education graduates either left the state or started their careers in another field.

7,866 Total educators hired in Montana Schools for the 2022-23 school year.	1,039 Education positions to be filled as of May 2023.
12.5% Teacher turnover rate prior to the 2023-24 school year in Montana.	918 Teachers currently teaching with a provisional license or Emergency Authorization in Montana.

OFFICE OF PUBLIC INSTRUCTION STATE OF MONTANA






Montana's Data

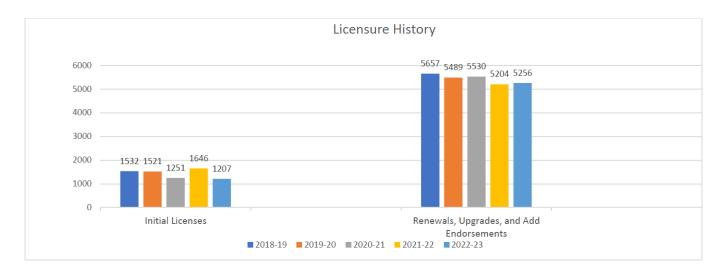
- The number of Emergency Authorization of Employments has risen over 90% and doubled in two years.
- The number of unfilled positions continue to increase by large numbers.
- The number of Emergency Authorization of Employments has risen over 90% and doubled in two years.
- Over half of newly licensed teacher leave the state and/or profession within the first three years
- There has been a significant reduction in the number of initial licenses issued.

Emergency Authorization Data

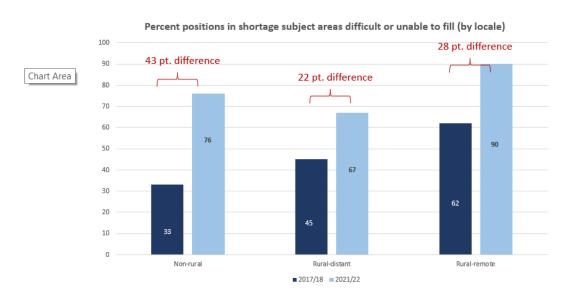
Year	#
2005	30
2006	20
2007	4
2008	7
2009	8
2010	0
2011	0
2012	No data
2013	1
2014	2
2015	14
2016	18
2017	23
2018	43
2019	94
2020	84
2021	120
2022	173
2023	189








Educator shortage in Montana

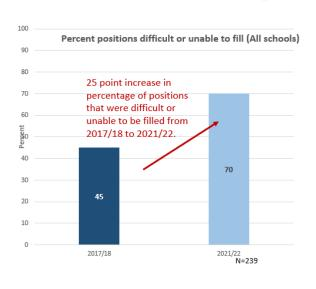


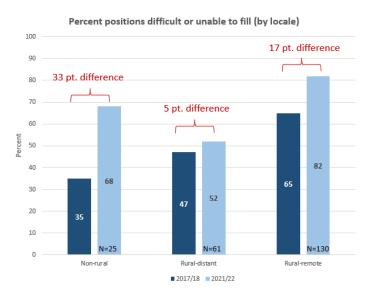
OFFICE OF PUBLIC INSTRUCTION STATE OF MONTANA



Putting Montana Students First A+

Educator shortage in Montana



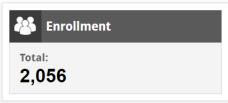


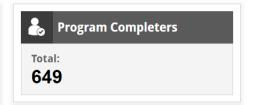
Data source: The Montana Office of Public Instruction

Montana Educator Preparation Program Data

The 2022 Montana State Reports includes data reported to the Department in October 2022. For many data elements, such as the number of individuals enrolled in teacher preparation programs, the OPI reported on AY 2020-21 data. For other data elements, such as the admission requirements for each teacher preparation program and descriptions of the state's alternative routes to a teacher credential, states reported on the most current information available.







OFFICE OF PUBLIC INSTRUCTION STATE OF MONTANA






List of Providers	
Carroll College	Traditional
Montana State University- Billings	Traditional
Montana State University- Bozeman	Traditional
Montana State University- Bozeman	Alternative, IHE-based
Montana State University- Northern	Traditional
Rocky Mountain College	Traditional
Salish Kootenai College	Traditional
Stone Child College	Traditional
University of Montana	Traditional
University of Montana-Western	Traditional
University of Providence	Traditional

Trend in Teacher Preparation Program Enrollment						
	AY 2018-19	AY 2019-20	AY 2020-21			
Traditional	2,384	2,274	2,031			
Alternative, IHE-based	9	9	25			
Alternative, not IHE- based	0	0	0			
Total	2,393	2,283	2,056			

OFFICE OF PUBLIC INSTRUCTION STATE OF MONTANA






Teacher Preparation Program Enrollment

	AY 2018-19	AY 2019-20	AY 2020-21	
Carroll College	107	58	33	
MSU-Billings	590	574	591	
MSU-Bozeman	473	434	335	
MSU-Northern	28	97	76	
Rocky Mountain College	63	61	61	
Salish Kootenai	45	29	66	
Stone Child College	14	22	15	
University of Montana	334	293	283	
University of Montana-Western	697	691	564	
University of Providence	42	24	32	
Total	2,393	2,283	2,056	

Individuals Enrolled in Teacher Preparation Programs, by Race/Ethnicity				
American Indian or Alaska Native	186			
Asian	13			
Black or African American	9			
Native Hawaiian or Other Pacific Islander	3			
White	1,651			
Two or more races	71			
Hispanic/Latino of any race	76			

OFFICE OF PUBLIC INSTRUCTION STATE OF MONTANA





Trend in Teacher Preparation Program Completers						
	AY 2018-19	AY 2019-20	AY 2020-21			
Traditional	614	549	629			
Alternative, IHE-based	0	8	20			
Alternative, not IHE- based	0	0	0			
Total	614	557	649			


of Program Completers

	AY 2018-19	AY 2019-20	AY 2020-21	
Carroll College	25	18	19	
MSU-Billings	82	85	102	
MSU-Bozeman	180	153	192	
MSU-Northern	10	11	33	
Rocky Mountain College	15	17	10	
Salish Kootenai	22	3	9	
Stone Child College	3	4	7	
University of Montana	144	133	128	
University of Montana-Western	129	129	141	
University of Providence	4	4	8	
Total	614	557	649	

OFFICE OF PUBLIC INSTRUCTION STATE OF MONTANA

Putting Montana Students First A+

PO Box 202501 Helena, MT 59620-2501 406-444-3680 www.opi.mt.gov



of Program Completers by Subject Area AY 2020-21

Subject Area	Carroll College	MSU- Billings	MSU- Bozeman	MSU-N	RMC	SKU	SCC	UM	UM-W	UP	Total
Agriculture			8								8
Art		2	7					5	6		20
Biology	2	1	3	2				3			11
Business									6		6
Chemistry	2	1	1	2							6
Drama and Dance								1			1
Early Childhood Education		2	7			2		7	25		43
Earth Science									2		2
Economics								2			2
Elementary Education	10	51	91	10	9	7	7	59	65	3	312
English as Second Language								1			1
English/Language Arts	4	6	19	4				20	4	3	60
Family Consumer Sci/Home Econ			2								2
Foreign Language		2	7					5			14
Geography								1			1
Government			11					1			12
Health		2	9					2		2	15
History		6	15					3	9	1	34
Librarian									1		1
Mathematics	2	6	8	2				5			23
Music		2	7					14	2		25
Physical Education and Coaching		6			1			2	9	2	20
Reading		7	12					4			23
Science			15		1			6	1		23
Social Science			11					6	6	1	24
Social Studies	1	3	16	1							21
Sociology								1			1
Special Education	3	33		3				11	15	1	66
Tech Industrial Arts			4								4

OFFICE OF PUBLIC INSTRUCTION STATE OF MONTANA



Putting Montana Students First A⁺

How is the OPI currently addressing the problem?

1. Seeking Board of Public Education Approval to Open ARM Chapter 57 (Educator Licensure) in September 2023 for Increased Licensing Flexibilities

Purpose

In 2022, the Board of Public Education conducted a comprehensive review of the entire Chapter 57 of Administrative Rule, Educator Licensure, which convenes every 5 years as required by ARM 10.57.101. The new rules were effective as of May 28, 2022. In administering the new rules over the last year, the OPI Educator Licensure Unit has identified recommended minor revisions and potential areas to increase licensure reciprocity and flexibility. Additionally, new legislation from the 2023 session, specifically SB 373 (alternative teaching credential) and HB 458 (career coaches) require a review of definitions and Class 4: CTE license endorsements.

Specific revisions that may increase licensure reciprocity and flexibility include:

- Adding a pathway for candidates in the process of earning a bachelor's degree to obtain a Class 5:
 Provisional license.
- Expanding licensure eligibility for candidates with an "alternative teaching credential" that aligns with SB 373.

2. Teacher Residency

Overview

The Montana Teacher Residency Demonstration Project prepares teachers to best serve their students. Through undergraduate coursework, the teacher-leader academy, targeted support, and a yearlong apprenticeship in the classroom, residents connect theory to practice and gain the skills of highly effective practitioners who will be ready on day one to successfully lead their own classrooms.

Residents begin the program with a two-day orientation, then enter a one-year in-school apprenticeship under a teacher-leader. During the year, residents engage in summits sponsored by the Office of Public Instruction while simultaneously completing coursework to earn a bachelor's degree from their Montana university. In exchange for committing to teach in a rural Montana school district for two years, residents receive a stipend, partial tuition support, and district-provided housing.

44%
Cohort I Teacher Residents
under contract

+ 56%

Cohort I Teacher Residents completing undergraduate and licensure requirements

= 100%

Cohort I Teacher Residents Teaching in Montana
Schools!

Elsie Arntzen, Superintendent

PO Box 202501 Helena, MT 59620-2501 406-444-3680 www.opi.mt.gov

OFFICE OF PUBLIC INSTRUCTION STATE OF MONTANA





Beginning in fiscal year 2025, House Bill 833 will provide funding for residency.

A big shout out to Representative Brad Barker who sponsored HB 833, supporting teacher recruitment and retention in the state of Montana!

2023 Participating Districts: **23** residents, **13** districts

Browning Public Schools-5 residents
Cayuse Prairie Elementary-1 resident
Columbia Falls Public Schools-1 resident
Frontier Elementary School-1 resident
Great Falls Public Schools-1 resident
Hardin School District-5 residents

Havre Public Schools-1 resident
Kalispell Public Schools-1 resident
Lodge Grass Public Schools-2 residents
Noxon Public Schools-1 resident
Upper West Shore Elem- Dayton-1 resident
Vaughn Elementary-2 residents