

Local Government Levy Limits

Current Law, 2023 Proposals, & National Comparison

Local Government Interim Committee and Revenue Interim Committee
Prepared by Toni Henneman and Megan Moore
January 23, 2024

Part 1: Current Law & 2023 Bills

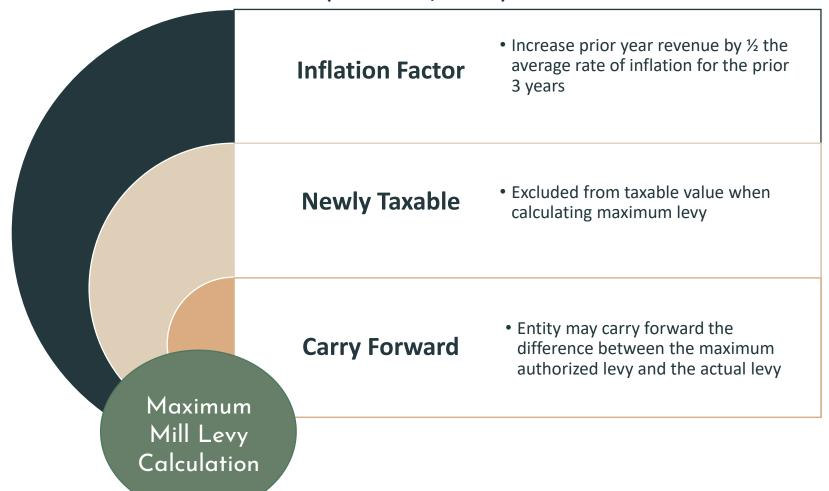
What are Levy Limits and Why Do They Matter?

- Cap a taxing jurisdiction's total revenue or growth in revenue
- Impact on taxpayers varies based on property's assessed value
- Recent legislation to amend maximum revenue calculation (15-10-420)



Current Calculation

(15-10-420, MCA)





House Bill 481

(amends 15-10-420, MCA)

Inflation Factor

 Increase prior year revenue by the average rate of inflation for the prior 3 years*

Newly Taxable (No change)

Excluded from taxable value when calculating maximum levy

(No change)

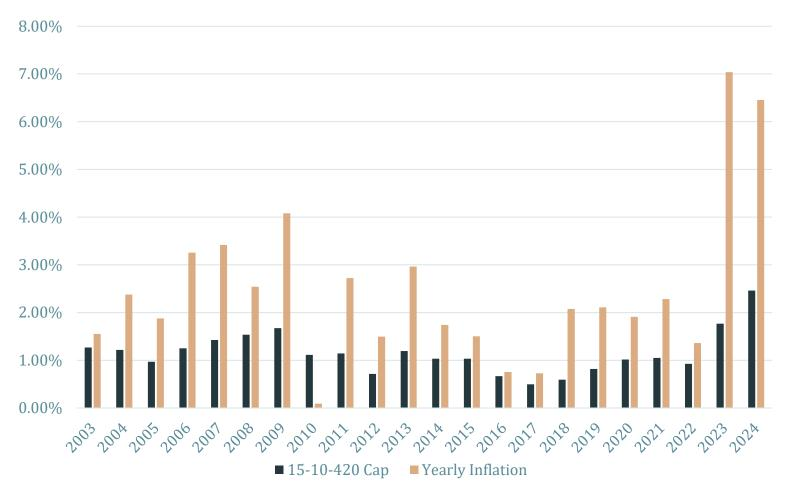
 Entity may carry forward the difference between the maximum authorized levy and the actual levy

*Resolution Required

 Must adopt a resolution if imposing more than ½ the rate of inflation over the prior 3 years

Maximum
Mill Levy
Calculation

15-10-420 Levy Cap Compared to Actual Inflation

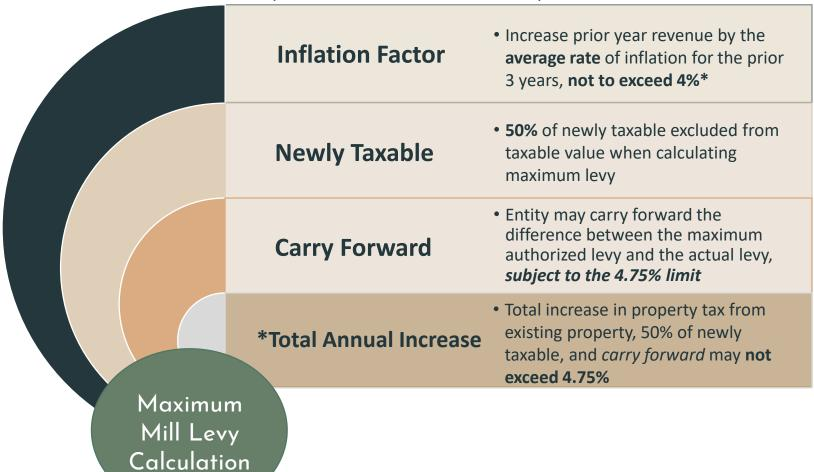


<u>15-10-420</u> (1)(a): ...a governmental entity that is authorized to impose mills may impose a mill levy sufficient to generate the amount of property taxes actually assessed in the prior year plus **one-half of the average rate of inflation for the prior 3 years**.



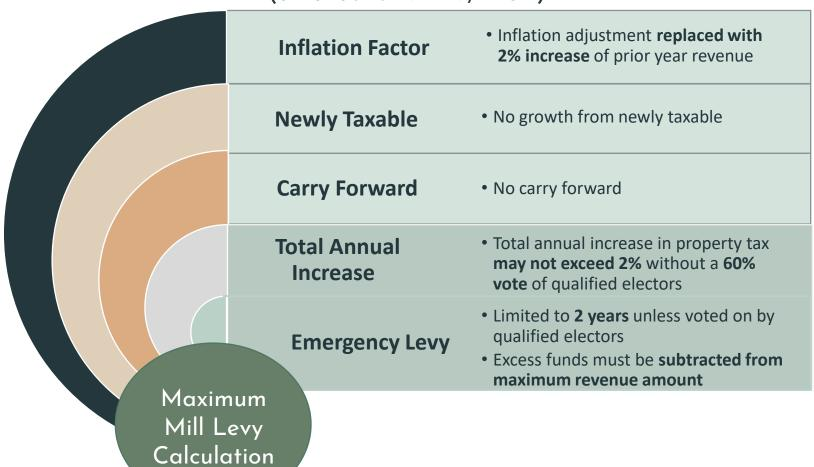
Senate Bill 511

(amends 15-10-420, MCA)



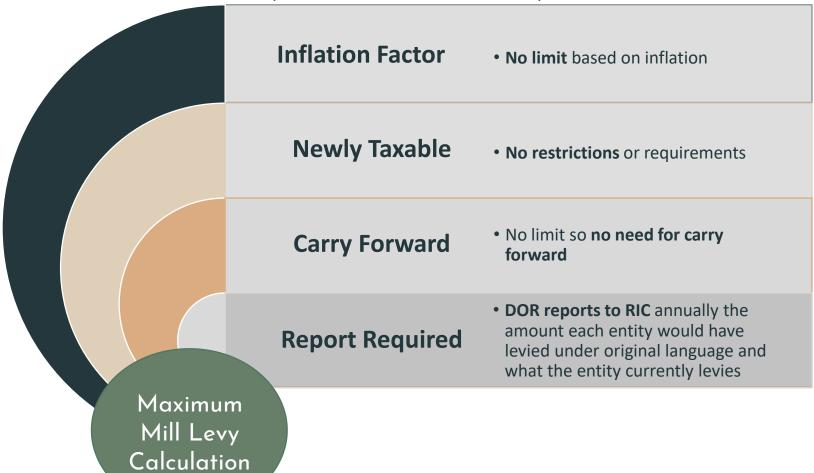
Senate Bill 519

(amends 15-10-420, MCA)



Senate Bill 548

(amends 15-10-420, MCA)

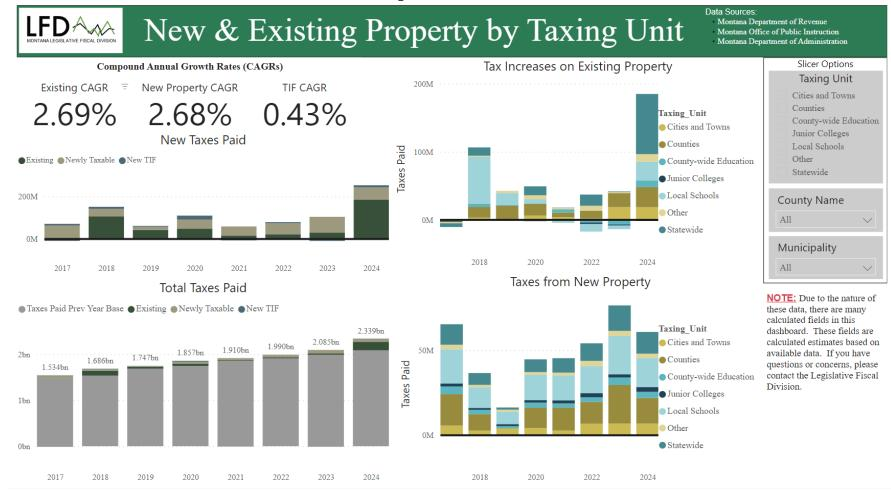


Bill Comparison Table

	Current Language	HB 481	SB 511	SB 519	SB 548
Inflation Factor	Increase prior year revenue by % the average rate of inflation for the prior 3 years	Increase prior year revenue by the average rate of inflation for the prior 3 years	Increase prior year revenue by the average rate of inflation for the prior 3 years, not to exceed 4%	No inflationary adjustment	No inflationary adjustment
Newly Taxable	Excluded from taxable value when calculating maximum levy	(No Change)	50% of newly taxable excluded from taxable value when calculating maximum levy	No growth from newly taxable	No restrictions or requirements
Additional Provisions		Must adopt a resolution if imposing more than ½ the rate of inflation over the prior 3 years	Total annual increase in property tax from existing property, 50% of newly taxable, and carry forward may not exceed 4.75%	Total annual increase in property tax may not exceed 2% without a 60% vote of qualified electors	DOR reports to RIC annually the amount each entity would have levied under original language and what the entity currently levies
Status of Legislation		Tabled in (S) Taxation	(S) Third Reading Failed 25-25	Tabled in (S) Taxation	(S) Second Reading Failed 20-30



Taxes from New Property vs. Newly Taxable



Part 2: Example Calculations

- Counties and cities located within LGIC and RIC member districts
- Impact of proposed legislation on maximum revenue
- May not be representative of effects across state



2023-2024 Max Revenue Growth

	2023 Revenue	Current Law % Change	HB 481 % Change	SB 511 % Change	SB 519 % Change			
County								
Anaconda-Deer			Х					
Lodge*	\$4,826,977	51%	54%	4.75%	2%			
Cascade	\$21,879,977	8%	11%	4.75%	2%			
Lake	\$7,360,731	5%	8%	4.75%	2%			
Liberty	\$1,274,309	5%	7%	4.75%	2%			
Sanders*	\$4,539,706	8%	10%	4.75%	2%			
Yellowstone	\$40,195,131	8%	10%	4.75%	2%			
City								
East Helena	\$721,916	17%	20%	4.75%	2%			
Great Falls	\$18,133,319	11%	13%	4.75%	2%			
Helena	\$10,017,697	4%	7%	4.75%	2%			
Missoula*	\$29,715,848	6%	8%	4.75%	2%			
*Not levying maximum	revenue in 2024							

- Current law and HB 481: growth varies because of newly taxable property and carry forward
- SB 511 and SB 519: same percentage growth



2024 Max Revenue Comparison

	Current Law	HB 481 Difference		SP 511 Difference		SB 519 Difference	
County	2024 Max Revenue	\$	%	\$	%	\$	%
Anaconda-			\bigvee				
Deer Lodge*	\$7,296,387	\$154,923	2%	-\$2,240,010	-31%	-\$2,372,841	-33%
Cascade	\$23,673,86\$	\$567,598	2%	-\$754,624	-3%	-\$1,357,018	-6%
Lake	\$7,765,409	\$186,300	2%	-\$54,794	-1%	-\$257,532	-3%
Liberty	\$1,333,996	\$32,084	2%	\$843	0.06%	-\$34,180	-3%
Sanders*	\$4,888,300	\$114,588	2%	-\$132,864	-3%	-\$257,825	-5%
Yellowstone	\$43,348,337	\$1,044,480	2%	-\$1,245,529	-3%	-\$2,348,852	-5%
City	2024 Max Revenue	\$	%	\$	% \	\$	%
East Helena	\$847,363	\$20,366	2%	-\$91,188	-11% V	-\$111,006	-13%
Great Falls	\$20,090,008	\$482,445	2%	-\$1,095,387	-5%	-\$1,593,650	-8%
Helena	\$10,428,790	\$250,606	2%	\$65,118	0.6%	-\$211,141	-2%
Missoula*	\$31,444,032	\$745,887	2%	-\$317,616	-1%	-\$1,133,173	-4%
*Not levying maximum revenue in 2024							

- HB 481: all > current law because of full inflation
- SB 511: most < current law; > for areas with low newly taxable
- SB 519: all < current law



SB 511 & SB 519: Newly Taxable

Great Falls

2024 Max: \$20,090,008

2024 Newly Taxable: 7.2%

SB 511 Difference:

-\$1,095,387 or -5%

SB 519 Difference:

-\$1,593,650 or -8%

Helena

2024 Max: \$10,428,790

2024 Newly Taxable: 1.5%

SB 511 Difference:

\$65,118 or 0.6%

SB 519 Difference:

-\$211,141 or -2%



SB 511 & SB 519: Carry forward

Lake

2024 Max: \$7,765,409

2024 Newly Taxable: 2.9%

2024 Carry forward: 0 mills

SB 511 Difference:

-\$54,794 or -1%

SB 519 Difference:

-\$257,532 or -3%

Sanders*

2024 Max: \$4,888,300

2024 Newly Taxable: 2.5%

2024 Carry forward: 2.35 mills

SB 511 Difference:

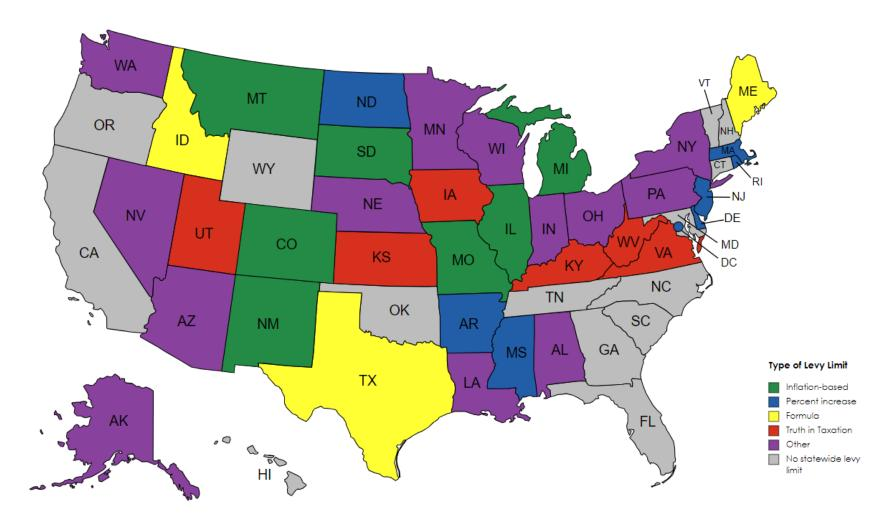
-\$132,864 or -3%

SB 519 Difference:

-\$257,825 or -5%



Part 3: National Comparison

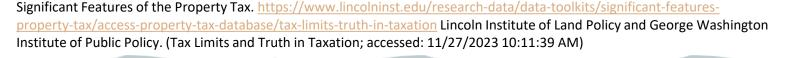




Inflation-Based Levy Limits

Prior revenue adjusted by inflation (7 states)

- South Dakota lower of 3% or inflation
- Illinois, New Mexico lower of 5% or inflation
- Missouri lowest of assessment growth, inflation, 5%
- Colorado lower of TABOR inflation or 5.5%
- Montana half 3-year average
- Michigan change in CPI





Percent Increase Levy Limits

Prior revenue adjusted by percentage (<u>7 states</u>)

- New Jersey 2%
- Massachusetts 2.5%
- Rhode Island 4%
- DC residential, lower of 7% or actual increase; commercial, 10%
- Mississippi 7% school, 10% non-school
- Arkansas 10%
- North Dakota 12% (up to 70 mills)
- Delaware 15%



Formula Driven Levy Limits

Prior revenue adjusted by formula (<u>3 states</u>)

- Idaho 3% plus 90% of new growth, 8% max
- Maine formula includes inflation, assessment growth, income growth
- Texas higher of 3.5% over prior year plus unused amount from prior 3 years <u>or</u> rate to raise \$500,000



Truth in Taxation Levy Limits

Growth above limit requires public hearing (6 states)

- Kansas, Utah 0%
- Virginia, West Virginia 1%
- Iowa 2%
- Kentucky 4%



Other Levy Limits

Other types of limits or multiple limits (13 states)

- Nebraska: Voters request limit by petition
- Nevada: 6% levy limit and limit on individual growth
- Ohio: voter approved levies recalculated, separately by class
- Pennsylvania: limit varies based on county population
- Washington: ordinance allows growth, amount varies by population



Interesting Levy Limit Findings

- Override procedure: 23 states
- Growth from new construction: <u>17 states</u>
- Limit applies to schools: <u>14 states</u>
- Exclusions: bonds, debt service
- State role: Maine, Minnesota, Missouri
- Converted a levy limit to truth in taxation: Kansas



Next: Panel on Policies to Include in 15-10-420

- Jason Rittal, Montana Association of Counties
- Kelly Lynch, Montana League of Cities and Towns
- Bob Story, Montana Taxpayers Association
- Kris Goss, Montana School Boards Association

