
Montana Community **Corrections** Association (MCCA)

Select Committee on Corrections Facility Capacity and System Development (HB5)

3/12/24



Montana Community Corrections Association

Erin McGowan - Executive Director

erin@smithandmcgowan.com

Amy Tenney

Boyd Andrew

CEO

atenney@boydandrew.com

Mike Thatcher

CCCS

CEO

mthatcher@cccscorp.com

David Armstrong

Alternatives

CEO

darmstrong@altinc.net

Alan Scanlon

Great Falls Transition Center

Executive Director

alan@gfprc.org

Sue Wilkins

Missoula Correctional Services

Executive Director

swilkins@m-c-s-inc.org



 Employs more than 800 staff in administration, security, treatment, medical and case management services

Almost 2,000 individuals served each day

- + Eight Pre-Release Centers
- + Seven Inpatient Treatment Programs
- + Two Assessment and Sanction Centers

Focus is re-entry, treatment, and jail diversion.

Public Safety is priority.

Substance Use, Mental Health, and Criminogenic Based treatment is provided.

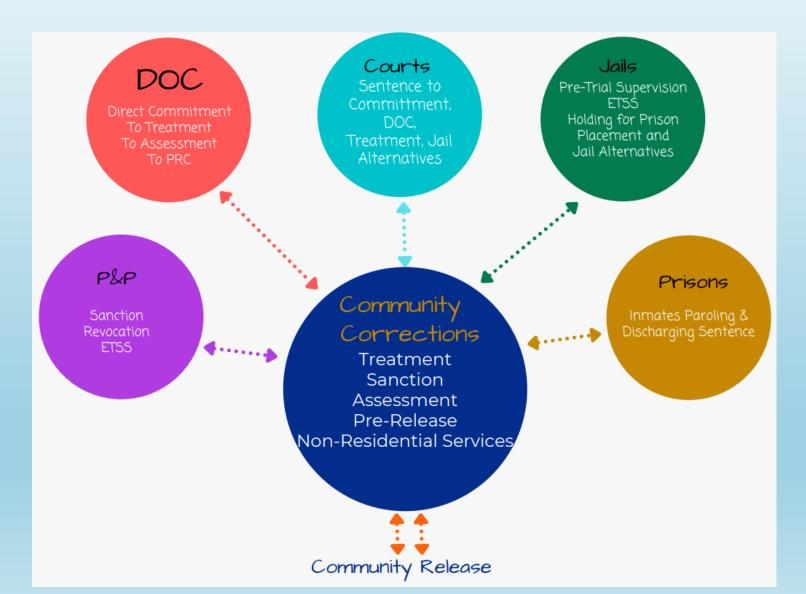
Success rates are higher than traditional incarceration.



A group of 5 NON-PROFIT organizations that operates 17 treatment, assessment, sanction, and pre-release centers founded in 2015



Referral Sources for Community Corrections in Montana





Pre-Release Facilities



Helena Pre-Release Center

Original Capacity: 40 (1999)

Current Capacity: 108



Alpha House Pre-Release Center

Original Capacity: 20 (1980)

Current Capacity: 175



Passages Pre-Release Center

Original Capacity: 70 (2007)

Current Capacity: 80



Butte Pre-Release Center

Original Capacity: 30 (1983)

Current Capacity: 150



Women's Transition
Pre-Release Center

Original Capacity: 24 (1992)

Current Capacity: 60



Pre-Release Facilities/Assessment & Sanction Centers



Missoula Pre-Release Center

Original Capacity: 30 (1994)

Current Capacity: 117



Great Falls Transition Pre-Release Center

Original Capacity: 40 (1984)

Current Capacity: 212



Gallatin County Reentry Pre-Release Center

Original Capacity: 48 (205)

Current Capacity: 48



START Assessment and Sanction Center- Male

Original Capacity: (2005)

Current Capacity: 152



ASRC Assessment and Sanction Center- Female

Original Capacity:50 (2007)

Current Capacity: 60



Treatment Facilities



Connections Corrections Program-West Alcohol and Drug Treatment Center-Men

Original Capacity: 40 (2005)

Current Capacity: 52



Elkhorn- Women's Methamphetamine and Dual Diagnosis Treatment Center

Original Capacity: 40 (2007)

Current Capacity: 53



Passages Alcohol and Drug Treatment Women

Original Capacity: 50 (2007)

Current Capacity: 55



PARC- Female DUI Program

Original Capacity: 15 (2023)

Current Capacity: 20



Watch-West Men's DUI Program

Original Capacity: (1999)

Current Capacity: 140



Nexus -Men's
Methamphetamine and
Dual Diagnosis
Treatment Center

Original Capacity: 80 (2007)

Current Capacity: 80



Prerelease Center staff assist residents with the following areas to prepare them to reenter the community:

- Secure suitable, stable housing
- Secure and maintain gainful employment
- Appropriate referrals to community-based programs for Substance Use Disorder and/or Mental Health Treatment and Aftercare
- Enroll in Medicaid if appropriate
- Enroll in SSI/SSDI if appropriate
- Tax Assistance
- Secure Proper Identification Driver's License, State ID, Birth Certificate, Social Security Card

SUPPORT

ADVICE

GUIDANCE ASSISTANCE

Prerelease **Centers ARE Re-Entry**



Part of the Community

Flexibility & Adaptability

Proven Stability

- Understands community needs-listens and responds
- Not viewed as part of the bureaucracy
- Public safety is prioritized

- Less red tape
- Can more easily respond to changing needs
- Innovative and Efficient

- 40+ years of effective services
- Expansion capability
- Less expensive to taxpayer

History of Community Corrections in Montana

A Formula That Works!



Employer Relationships

Mutually

beneficial

Resident wages often higher than facility staff wages

Short waiting period for jobs once released

Lower Recidivism

- Benefit to the entire system
- Cost efficient
- Offenderspecific programming

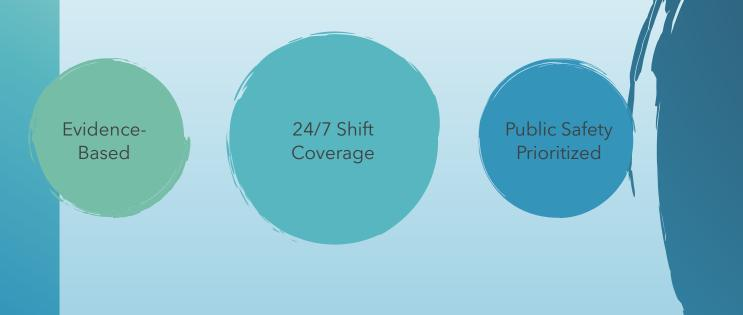
Treatment Component

- Need for additional treatment in MT
- We can be part of the solution
- Includes criminogenic thinking

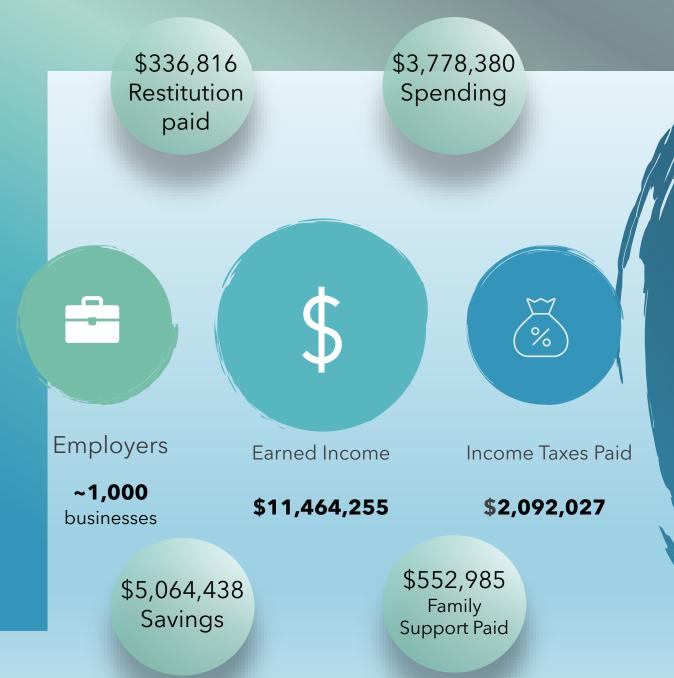
What Makes Community Corrections Unique?

Why does this arrangement work so well?





What Makes Community Corrections Unique?



Financial Impact

Pre-Release Centers 2021

MCCA

GFPRC Outcome Measures



\$25.00

\$16.40

\$ 3,782.59

Highest Hourly Wage Average Hourly Wage Average Savings

Helena Men's PRC Resident Wage Rate



Alpha House Men's PRC Resident Savings Upon Departure

Q2 FY2024

\$16,326.15

Highest Account Balance \$4,445.72

Average Account Balance

