

Tobacco Settlement



Updated October 2018

Revenues

Montana receives revenue from a 1998 Master Settlement Agreement (MSA) reached between 60 tobacco companies and 46 states regarding tobacco-related health care costs. Montana is eligible to receive annual payments on April 15 in perpetuity.

Additionally, Montana received strategic contribution payments from FY 2008 through FY 2017. These were additional payments allocated between states that participated in the litigation that led to the MSA as a type of bonus payment. The MSA places no restrictions on how states spend the money.

The total amount of tobacco settlement funds available to Montana may be affected by adjustments for inflation, volume of cigarettes shipped nationally, and participating manufacturers' loss of market share.

The participating tobacco companies withhold a certain amount of the payment, which is placed in a disputed payments escrow account, as they challenge the amount of their annual assessments. This creates a shortfall in the amount states receive.

In most years since the 2004 inception of the MSA, a portion of Montana's

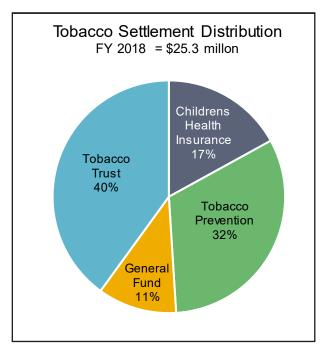
approximately \$3-4 million payment has been placed in the disputed payments account. In 2018, Montana prevailed in a lawsuit that released the disputed payment from 2004 as well as interest earnings. Disputed payments for each year from 2005-2018 are still in litigation.

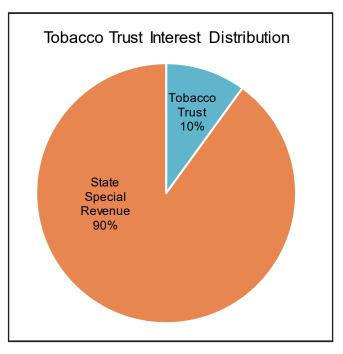
Due to the settlement of the 2004 disputed payment, the state recovered an additional \$3.4 million in additional funds and protected the original \$26.7 million payment from FY 2004. Of this additional \$3.4 million, the general fund received roughly \$0.3 million.

Tobacco Settlement & Tobacco Trust Revenue & Distribution								
(\$ Millions) Tobacco Settlement Revenue Allocation						Tobacco Trust Interest Earnings Allocation		
	General	Trust	Tobacco	7 tiloc diloli		State Special	Trust	3 / tilocation
FY	Fund	Fund	Prevention	CHIP	Total	Revenue	Fund	Total
2004	2.934	10.669	8.535	4.534	26.672	2.403	0.267	2.670
2005	2.978	10.828	8.663	4.602	27.071	2.882	0.320	3.202
2006	2.734	9.940	7.952	4.225	24.851	3.049	0.339	3.388
2007	2.861	10.324	8.324	4.422	25.931	3.787	0.421	4.208
2008	3.808	13.846	11.077	5.884	34.614	4.091	0.455	4.546
2009	4.128	15.009	12.008	6.379	37.524	4.343	0.483	4.825
2010	3.469	12.613	10.091	5.361	31.533	5.039	0.560	5.599
2011	3.259	11.850	9.480	5.036	29.625	5.556	0.617	6.173
2012	3.322	12.081	9.665	5.134	30.203	6.031	0.670	6.701
2013	3.321	12.078	9.662	5.133	30.194	5.873	0.653	6.526
2014	3.646	13.257	10.605	5.634	33.142	5.933	0.659	6.592
2015	3.225	11.727	9.382	4.984	29.319	6.224	0.692	6.916
2016	3.371	12.260	9.808	5.210	30.650	6.308	0.701	7.009
2017	3.343	12.157	9.725	5.167	30.392	6.495	0.722	7.217
2018	2.778	10.101	8.080	4.293	25.252	6.533	0.726	7.259

DISTRIBUTION

The pie chart below on the left shows the distribution of annual tobacco settlement payments to Montana. The state constitution requires not less than 40% of tobacco settlement money be dedicated to a permanent tobacco trust fund. The remaining revenue is distributed between the general fund (11%), the Children's Health Insurance Program (CHIP) state special revenue fund (17%), and the Tobacco Prevention state special revenue fund (32%).



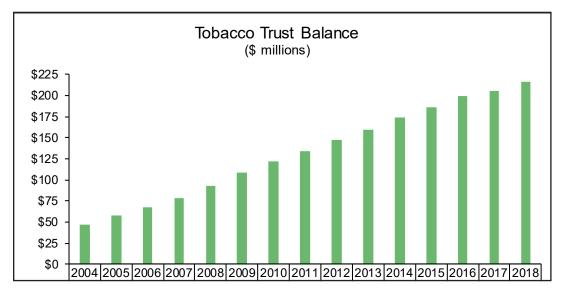


Allowable uses of the 32% Tobacco Prevention distribution include tobacco prevention/cessation programs and chronic disease programs. Money not appropriated within two years is transferred to the tobacco trust fund.

The pie chart above on the right shows the distribution of Tobacco Trust interest earnings. As stipulated in the Montana Constitution, interest earnings from the tobacco trust fund are to be distributed as follows:

- 90% for appropriation by the legislature for disease prevention programs and state programs providing benefits, services, or coverage related to the health care needs of the people of Montana; and
- 10% to the tobacco trust.

TOBACCO TRUST



The tobacco trust fund began receiving deposits of settlement proceeds and interest earnings in FY 2001. The chart to the left shows the fiscal year end fund balances through FY 2018. Money in the tobacco trust fund can be spent if approved by 2/3 of each house of the legislature. Appropriations of principal, income, or interest from the trust fund cannot be used to replace state or federal money that supports tobacco disease prevention programs that existed on December 31, 1999.

EXPENDITURES

The state special revenue from the tobacco settlement provides funding to four departments: the Department of Health and Human Services (DPHHS), Department of Justice, the State Auditor's Office and the Department of Revenue. DPHHS uses tobacco settlement revenues for:

• State matching funds for the federal Children's Health Insurance Program (CHIP) grant and

Medicaid services

- Tobacco use prevention and cessation
- Chronic disease prevention
- Suicide prevention
- · Family health services

The state special revenue funds provided by the tobacco settlement for the Department of Justice in the Gambling Control Division supports activities related to enforcement of the Master Settlement Agreement.

The Department of Revenue uses the revenues generated by the tobacco settlement for tobacco tax compliance.

Tobacco Settlement State Special Revenue FY 2018 Actual Expenditues (\$ Millions)						
Tobacco Trust Interest						
Tobacco Trust Interest- Fund 02987	<u>\$6.18</u>					
Public Health and Human Services						
Medicaid Benefits	\$2.66					
Child Mental Health	\$0.12					
Developmentally Disability	\$0.60					
Managed Care	\$0.62					
Suicide Prevention	\$0.24					
Chronic Illness	\$0.11					
Communicable Disease	\$0.39					
Family Health	\$0.28					
Nursing homes	\$0.83					
Community based services	\$0.26					
Administrative Expenses	\$0.08					
Tobacco Settlement						
Tobacco Prevention - Fund 02790	\$9.24					
Department of Justice						
Litigation	\$0.13					
Department of Revenue						
Enforcement	\$0.39 \$8.73					
Public Health and Human Services Chronic Illness and Family Health						
Childrens health insurance (CHIP/HMK) - Fund 02789	\$1.04					
Public Health and Human Services						
Only for CHIP matching funds	\$1.04					
Total	\$16.47					